

Reducing Waste at Home A resource book for English Learners



For more information about waste reduction & recycling, visit logan.qld.gov.au

Copyright Information

Written and illustrated by Envirocom Australia on behalf of Logan City Council. 42 McKechnie Drive, Eight Mile Plains, QLD 4113

Copyright © EnviroCom Australia 2017

This resource may be printed and used in whole or part for the purpose of study, training or learning. Other than the purposes stated above, the publication is not for reproduction.



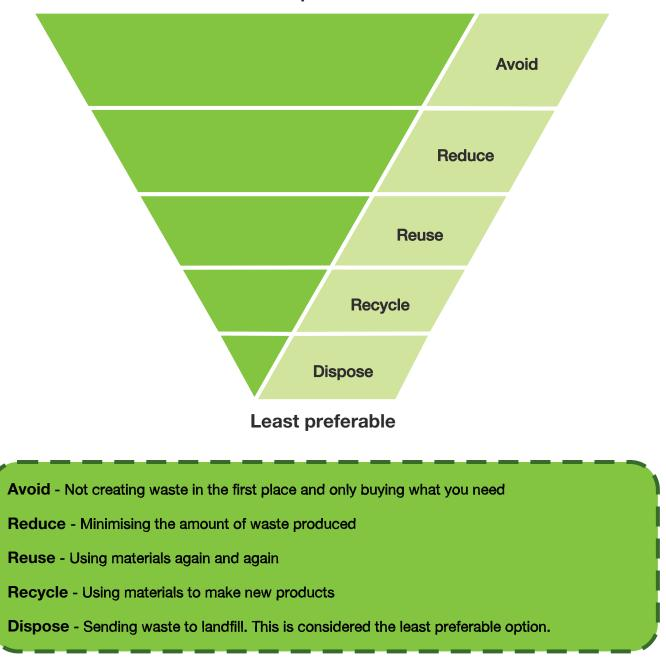
Foreword

This learning resource was developed by EnviroCom Australia on behalf of Logan City Council. It is designed to support learners of the English language, while also reinforcing messages about recycling and waste minimisation.

It is estimated that the average Australian produces about two tonnes of waste each year! Waste is produced as a part of everyday living and most of the time we don't give too much thought to what goes into our bins. It's easy to forget that every time we throw something away into the garbage bin it ends up at landfill, meaning that we are also throwing away the natural resources that were used to produce that item. As Logan's population grows, Logan City Council is committed to ensuring its waste services and facilities meet demand whilst focussing on waste minimisation and resource recovery options.

We can all make small changes in the way we live, how we shop, what we buy, and the way we choose to dispose of our waste materials that can make a huge difference to the amount of waste produced.

Considering ways we can **avoid, reduce, reuse** and **recycle** can effectively assist in minimising waste going to landfill as outlined in the diagram of the Waste Hierarchy.



Most preferable

Overview - Waste in Logan

There are a range of waste disposal option available to Logan residents, some or all of which many be new to people who have recently arrived in Australia. Logan City Council provides residents with two 240L mobile bins; a garbage bin and a recycling bin to dispose of materials generated in the household.

Recycling

Garbage

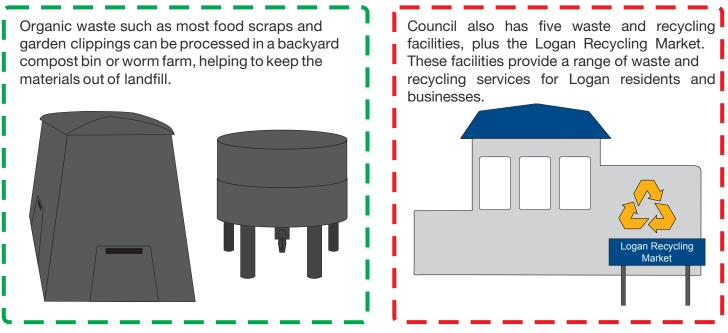


Organic waste, such as food scraps and garden clippings, don't have to go in your garbage bin. Using a compost bin or worm farm is an easy and effective way of converting your organic waste materials into a fantastic natural fertiliser that can be used on your garden! Establishing and maintaining a compost bin or worm farm means less waste in your garbage bin which in turn means less waste going to landfill so it is not just you backyard that benefits!

Logan City Council also runs five waste and recycling facilities that take materials that are not accepted in the kerbside bins such as furniture, tyres, batteries, chemicals, large green waste items etc. The Logan Recycling Market collects good quality unwanted and donated materials for resale, with the profits going to local charities. More information about Council's waste services is available via the Council website.

Other services

Organics



Shopping List

Activity: Making a shopping list is one way to **avoid** unnecessary purchases at the shops. Match the words in the box below to the items on the shopping list.




Apples Bread Dog food Juice Newspaper Chicken Laundry powder Bananas Eggs Shampoo Medicine Tissues Broccoli Cleaning spray Fly spray Milk Yoghurt Beans Coffee Honey

Add your own: Use the spaces below to add items that might be found on your own shopping list.

At The Shops

Avoiding waste means making smarter shopping choices. Buying in bulk, or choosing the option with less packaging means you put less rubbish in the bin at home. This is better for our planet while items with less packaging are often the cheaper choice too!

Activity: In each of the boxes below, circle the option with less packaging. The first one is done for you as an example.



Fill in the blanks in the sentences below using words from the box.

The products we _____ from the shop are often wrapped in _____. This packaging is usually only used _____ before it is put into the _____.

Choosing products with _____ of packaging means ______ packaging going into the bin. Making packaging takes ______ and _____, so choosing products with lots of packaging costs more for our _____.

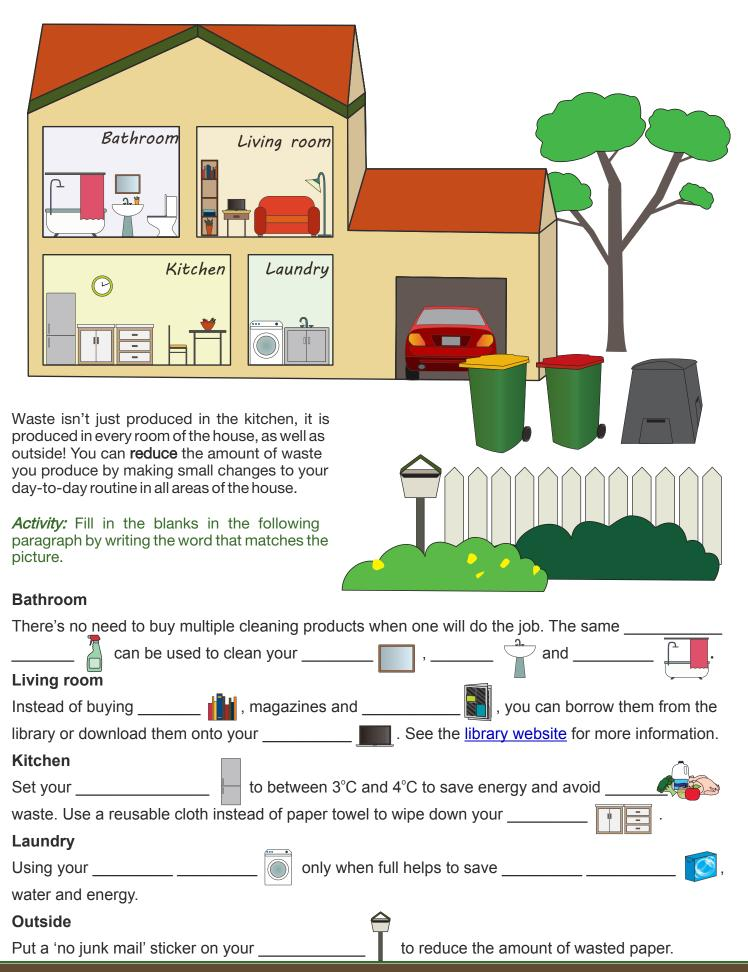
_____ with more packaging usually _____ more for us too!
planet buy once resourd

lots	
costs	



Don't forget your reusable bag!

In The Home



Reusing Is Easy!

Many items that are thrown out as waste could instead be used again for something else. Using a second hand item instead of buying something new means less waste going into landfill, which is good news for the environment.

Activity: Fill in the blank spaces in the conversation below with the words from the box. If you are working with a partner or a group, take turns practising each part in the conversation.

Cosmo: Hello Wanda!

with you and do some _____

them.



Cosmo: Of course! After we go to the op shop would you like to get a _____ with me? We could get takeaway coffees and _____ them in the park. Wanda: Yes please. I better bring my _____ cup with me then.

Cosmo: Why do you need to bring your own _____ with you?

Wanda: Bringing my own cup that I can use again and again means I'm not sending as much rubbish to

______. I try to reuse things instead of throwing them away because it's much better for the planet. It can also save me ______ too. **Cosmo:** Now you've got my attention! What other things can I _____?



2

Wanda: Hi Cosmo, what are you doing today? Cosmo: I'm taking some _____ to an op shop. They don't fit me anymore but somebody else might

Wanda: Great idea! Op shops have lots of good quality clothes for very cheap _____. Can I come

Wanda: I carry a plastic bottle with me and refill it with water instead of buying a new one whenever I get ______. I reuse plastic containers and glass jars too – they're very _____.

Cosmo: I think my daughter is very good at reusing. She makes beautiful art from old ______ at kindergarten. **Wanda:** Well Cosmo, maybe you should ask your daughter for some lessons in reusing! Sending less waste to landfill is one way we can make a better world for our ______.

want	shopping	coffee	reuse	prices
thirsty	useful	reusable	landfill	сир
clothes	children	drink	boxes	money

Extension activity: Write an example of how each of these items could be reused.


1.	Glass jar	
2.	Old clothes	
3.	Newspaper	

Your Recycling Bin

One way to minimise the amount of waste going to landfill is by putting the correct items into your **recycling** bin. Your recycling bin has a yellow lid and is collected once a fortnight.

Everything you put in your recycling bin is taken to the Materials Recovery Facility (the MRF) where it is sorted by hand and machine into different material types. These materials are reprocessed into all sorts of new products such as food and drink packaging, furniture, toys, and even cars

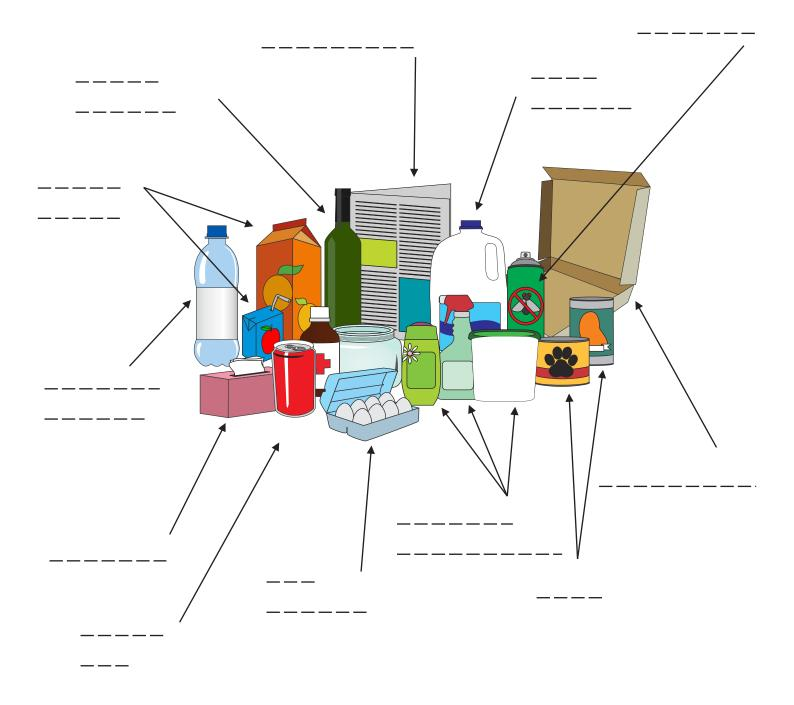
Only certain types of waste can be recycled. Placing the incorrect materials into the recycling bin is known as contamination and can cause processing issues at the MRF. For example, plastic bags cannot be recycled. Do not bag recyclables, place the items loose in your bin.





Activity: Name the recyclable items.

Egg carton	Plastic bottle	Juice boxes
Glass bottle	Newspaper	Cardboard
Tins	Tissues	Drink can
Milk bottle	Aerosol	Plastic containers



Activity: All of these materials can go in the recycling bin! Circle each word as you find it and cross it off the list below. Words can be found going in any direction.

Once all the words are found, place the remaining letters on the dashes below to reveal the secret message.

GLASS GLA	DBOAR 5 BOT 55 JA 5PAPE	TLE R	AL EGG	AILK BOTTLE YELLOW LID CAN AEROSOL TISSUE BOX ALUMIN EGG CARTON PLASTICS PAPE MAGAZINE JUICE BOX JUNKA		TISSUE BOX PLASTICS		NIUM ≅R			
A	R	E	G	G	С	A	R	Τ	0	N	E
E	E	С	У	P	A	С	У	1	5	E	E
R	L	L	J	A	R	E	E	5	С	W	L
0	Т	Т	υ	P	D	0	L	5	1	5	Τ
5	Т	E	1	E	В	D	L	υ	Т	P	Τ
0	0	N	С	R	0	A	0	E	5	A	0
L	В	1	E	У	A	С	W	В	A	P	В
F	5	Ζ	В	0	R	A	L	0	L	E	К
R	5	A	0	A	D	N	1	X	P	R	L
В	A	G	X	E	Т	5	D	Τ	E	R	1
G	L	A	5	5	J	A	R	Τ	0	М	М
0	G	М	М	U	1	N	1	М	υ	L	A
R	R	J	υ	N	К	М	A	1	L	0	W

The hidden message is: _

Compost and Worm Farming

Organic waste such as food scraps and garden clippings can be placed in a backyard compost bin or worm farm instead of going into the garbage bin and ending up at landfill. Composting and worm farming is an easy and effective way of converting your organic waste materials into a fantastic natural fertiliser that can be used on your garden!

Activity: Place the items listed below in the correct table.

Fruit / vegetable scraps	Coffee ground	News) Is	paper
Plastic bags	W _{eeds}	Meat	Dairy products
	Seafood	Grass clippings	Glass jars
Rocks Hose	Paper towels	Bread	Eggshells
Oil	Leaves		Rice
	D GROW,	IF IT D	IDN'T GROW, IT
	COMPOSTED	CAN'T	BE COMPOSTED

Recycle

Landfill

All the materials placed in your garbage bin will end up at the Browns Plains landfill. Here the materials are buried underground and slowly decompose (breakdown). All the natural resources and energy that went into making these products also goes to waste. As Logan's population grows, this is putting more pressure on the landfill. Making every effort to avoid, reduce, reuse and recycle helps to keep waste out of landfill and helps the environment too!

Activity: Match the words listed below with the numbered item. The first one has been done for you.



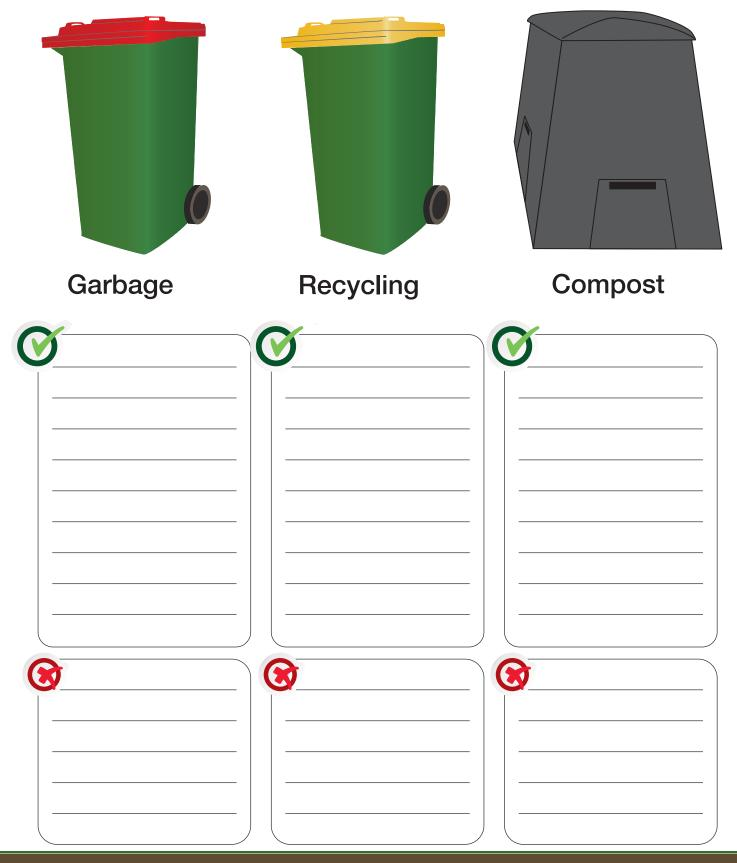
Extension Activity:

Can you circle in yellow all the materials in the landfill that could have been recycled instead? Can you circle in green all the materials in the landfill that could have been composted?

Managing Waste in the Home

Now we have discussed all the different waste disposal options, let's see how much you remember about correctly recycling and composting your household waste.

Activity: In the spaces provided below, make a list of items that can and can't go into your different bins at home. Use examples from the previous pages to help you.



Vocabulary

Some definitions of common waste words are given below. Use the empty spaces to add definitions of any other new words you encounter.

Definition
Anything that is no longer needed or useful.
A site where solid waste is disposed of by burying it in the ground
Prevent from happening.
Make smaller or less in amount
Treat or process something (e.g. waste) so it can be used again.
To get rid of something you no longer need or want (e.g. waste)
Materials used to wrap or protect products

Activity Answers

Page 5 <i>I Sh</i> Milk bananas chicken	opping List A dog food coffee broccoli	Activity apples cleaning s yoghurt	pray	bread medi sham	cine	beans newspaper juice	honey laundry fly spra	eggs v powder y tissues
<i>Page 6 At the Shops Activity</i> Bottle of juice Ground coffee Large bag of rice Large container of yoghurt.								
<i>Page 6 At the Shops- Fill in the Blanks Activity</i> Buy packaging once bin lots more energy natural resources planet products costs								
Page 7 I In the Home ActivityCleaning spraywindowsinkshowerbooksnewspaperslaptopfridgefoodbenchwashing machineliquid detergentmailbox.							•	
<i>Page 8 l Re</i> Clothes cup children	<i>using is Eas</i> y want landfill	<i>Activity</i> prices money	shop reuse		coffee thirsty			reusable poxes

Page 8 | Reusing is Easy- Extension Activity

Examples could include:

- 1. Glass Jar: Store herbs and spices, make DIY lanterns, toothbrush holder, stationary holder, money box, seashell display, store cotton buds, flower vase.
- 2. Old Clothes: Make a quilt, use old t-shirts to make a scarf, make t-shirts into reusable grocery bags, turn old sweaters into pillows.
- 3. Newspaper: Compost it, clean windows or glass, make a weed barrier, wrap gifts, as origami paper, for ripening fruit, papier mache, donate them.

Page 10 / Your Recycling Bin Activity

Answers from top in a clockwise direction								
Newspaper	milk bottle	aerosol	cardboard	tins	plastic containers			
egg carton	drink can	tissues	plastic bottle	juice boxes	glass bottle			

Page 11 | Compost and Worm Farming Activity

YES: Fruit / vegetable scraps	weeds	paper towels	leaves	
newspaper	grass clippings	eggshells oil	coffee grounds,	
<i>NO:</i> Plastic bags	rocks	seafood	meat	bread
jars	dairy products	rice	hose	

Page 12 | Landfill Activity

Drink can-10	Nappies-14	Bread-12	Plastic container-2	Apples-17
Broccoli-4	Plastic bag-6	Broken cup-11	Newspaper-8	Bananas-9
Juice box-16	Glass jar-3	Glass bottle-7	Meat-1	
Plastic bottle-15	Tin can-13			

Page 12 | Landfill- Extension Activity

Recyclable materials: 2, 5, 7, 8, 10, 13, 15, 16 Compostable materials: 4. 9, 17

