

EXTENT OF ROOF OVER

CLUBHOUSE LOCAL - CATEGORY A & REGIONAL - OVERALL PLAN

CLUBHOUSE CONSTRUCTION - Typical (Shell Only)		
Elements	Details	
Floors	- Insitu reinforced concrete	
Walls & Columns	Reinforced concrete blockwork (render and paint finish)     Lightweight galvanised steel framing with; face brick cladding, painted cfc, or Colorbond profiled steel cladding.     Internal cladding system; insulation with plasterboard or cfc sheet lining.	
Roofs & Rooflights	<ul> <li>Insulated metal deck roofing or composite insulated metal deck roofing (Bondor or equivalent).</li> <li>Powder-coated metal downpipes (DP) and rainwater goods.</li> <li>Painted cfc or sealed exterior quality ply linings to soffits.</li> <li>Rooflights (RF); Proprietary polycarbonate rooflights to deep plan areas.</li> </ul>	
Doors	<ul> <li>Exterior quality hardwood, solid core doors (painted) with commercial grade stainless steel hardware and kickplates.</li> <li>Powder-coated steel or aluminium battened metal security gates (lockable)</li> <li>Commercial grade powder-coated aluminium sliding doors (lockable) with toughened &amp; laminated safety glass (energy efficient).</li> </ul>	
Windows	- Commercial grade powder-coated aluminium windows (lockable) with toughened & laminated safety glass (energy efficient) - High-level, obscure glass louvres in powder-coated aluminium frame to Amenities areas and Change Rooms assisting with natural ventilation and daylighting.	
	Notes:	

REV	DESCRIPTION	DATE
Α	DRAFT CLIENT REVIEW	27.09.18
В	CLIENT REVIEW	01.11.18
С	CLIENT REVIEW	06.12.18

THIS DRAWING IS TO BE READ IN CONJUNCTION WITH DETAILS AND SPECIFICATIONS PREPARED BY LAT27 PTY LTD. PRIOR TO UNDERTAKING ANY CONSTRUCTION, ANY CONFLICTS THAT EXIST ON THIS DRAWING, OR ADVICE AND DIRECTION REQUIRED SHOULD BE

SOUGHT FROM LAT27 PTY LTD. 1. ALL STRUCTURAL, CIVIL, HYDRAULIC AND ELECTRICAL INFORMATION INDICATED ON THIS DRAWING IS OUTSIDE THE DEFINED SCOPE OF LAT27. ALL CONSULTANT INFORMATION SHOWN IS FOR COORDINATION PURPOSES ONLY AND REFERENCE IS TO BE MADE TO THE RELEVANT CONSULTANTS DRAWINGS AND

SPECIFICATIONS ACCORDINGLY FOR CONSTRUCTION. 2. FIGURED DIMENSIONS TAKE PRECEDENCE OVER SCALED.

3. CHECK ALL DIMENSIONS ON SITE PRIOR TO COMMENCEMENT OF

SUSPECTED CONTACT BIOSECURITY QUEENSLAND ON 13 25 23 OR ONLINE AT HTTP://WWW.DAFF.QLD.GOV.AU/4790\_20842.HTM AND FOLLOW ALL DIRECTIONS AS REQUIRED. © COPYRIGHT LAT27 PTY LTD ALL RIGHTS RESERVED. THIS DRAWING MAY NOT BE PRODUCED OR TRANSMITTED IN ANY FORM OR BY ANY MEANS IN

PART OR IN WHOLE WITHOUT THE WRITTEN PERMISSION OF LAT27 PTY LTD

4. ALL NECESSARY CARE IS TO BE TAKEN BY THE CONTRACTOR TO

ENSURE FIRE ANTS DO NOT ENTER THE SITE VIA EQUIPMENT,

APPROVED MANAGEMENT PLAN SHOULD BE ALLOWED FOR IF

5. ALL PLANT STOCK & MULCH SUPPLIED TO SITE SHOULD BE FREE

FROM MYRTLE RUST AS PER QLD LEGISLATION. IF INFECTION IS

MATERIALS AND PLANT SUPPLY. IMPLEMENTATION OF A DPI

07 3236 1086 Level 5, 300 Ann Street

## PROJECT TITLE SPORTING FACILITIES DEVELOPMENT PLAN

DRAWING TITLE CLUBHOUSE - LOCAL CAT A & REGIONAL - OVERALL **PLAN** 

PROJECT No.	18041.01	DRAWN BY LJ
SCALE	1:100	verifier JI

SCALE BAR SCALE 1:100 @ A1 0m 0.5 1.0 1.5 2.0 2.5

SCALE 1:200 @ A3 DRAWING No. REVISION 18041-A-CA100

NOT FOR CONSTRUCTION

LOGAN CITY COUNCIL

larger size referee room (30m<sup>2</sup>) is required for AFL and gridiron. Final areas are a guide only and will need to be determined by individual club requirements. 6. The kitchen/kiosk layout is indicative of a licensable kitchen and should be designed to meet the specific requirements outlined in the Food Act 2006 and related legislation including the Food Safety Standard 3.2.3 Food Premises and Equipment.

Notes:

1. The unisex amenities including 4 pedestals + 1 PWD are designed to meet the BCA and AS1428.1 -2010 and AS1428.2 - 1998 requirements for 240 patrons. An additional PWD shower may be required subject to BCA certification requirements.

**CLUBHOUSE** 

Local - Category A & Regional

change table.

lockable gates.

interconnecting doors.

- 10m2 First Aid Room

- Cupboard storage.

- Internal store

from Club Room.

benches and servery spaces.

- Direct views to playing fields.

- Roller shutter over external counter.

Details

- 1 compliant PWD WC and Shower room with fold down

- Wall mounted drinking fountain in adjacent breezeway. - External access with metal battened screens and secure /

- 5m2 Cleaners/Utility Room accomodating building services.

- Lockable double swing doors to change rooms to enable 4 x

- 15m2 Referees room with change space, bench seating,

fridge, lockers, 2 shower cubicles, 1 WC cubicle and wash

- 10m2 Kiosk and 20m2 Kitchen area both with Stainless steel

- Multipurpose space with direct views and access to playing

- Adjacent to Kitchen/Kiosk, Office and Internal Storage.

- Access from external walkway as well as internal access

Covered spectator viewing, adjacent to Club RoomMaximise views to playing fields

- Internal sliding door access to Club Room.

- All purpose store for playing equipment.

- External roller shutter door.

- Direct views to playing fields.

- All toilets unisex with direct external access.

- 2 WC cubicles and 2 ambulant WC cubicles

- 2 x 80m2 change rooms with dividing partition.

- Dual access from Breezeway and Club Room.

- Servery hatch and counter facing Club Room.

40m2 change room configuration (2400mm clear). - Change rooms have direct access to playing fields. - 2 x 40m2 amenities (toilets and showers) with dividable doors in each area enabling 4 x 20m2 sized spaces. - Amenities have direct access to change rooms with

- External hand wash sinks/trough.

Min Internal Area

40m2

265m2

30m2

100m2

75m2

10m2

15m2

10m2

Elements

Public Unisex

Amenities

Change Rooms and

Supporting Player Amenities

Kitchen & Kiosk

Club Room

**External Covered** 

Viewing Area

Internal Storage

External Storage

Office

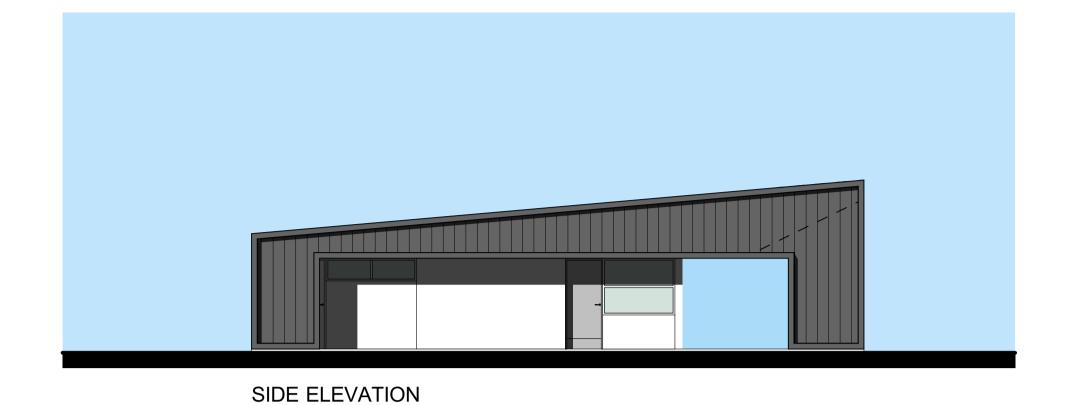
2. The player amenities including 3 WC's accommodates 20 males OR 30 females and the 3 showers accommodate 30 participants (regardless of gender).


3. A minimum of 2 sets of change rooms should be developed to service 2 senior fields. An additional set of change rooms is not required until a fourth senior field is developed. Only 1 set of change rooms is required to service 1 senior playing field.

4. Player amenities are required for all sports. Change rooms are only required for AFL, baseball, cricket, football, gridiron, hockey, rugby league, rugby union and softball.

5. The referee room layout provided in the layout (15m<sup>2</sup>) is the minimum area required and suitably sized for baseball, cricket, football, hockey, netball, rugby league, rugby union, softball and touch football. A

7. The number of and location of Fire Hose Reels is indicative only and should be designed in accordance with the BCA and AS 2441.





**CLUBHOUSE CONSTRUCTION - Typical (External Facades)** Details Elements - Colorbond profiled steel cladding. - Rendered concrete blockwork, painted. - cfc, painted Roofs & Rooflights - Insulated metal deck roofing or composite insulated metal deck roofing (Bondor or - Powder-coated metal downpipes (DP) and rainwater goods. Painted cfc or sealed exterior quality ply linings to soffits.Rooflights (RF); Proprietary polycarbonate rooflights. Doors - Exterior quality hardwood, solid core doors (painted) with commercial grade stainless steel hardware and kickplates. - Powder-coated steel or aluminium battened metal security gates (lockable) - Commercial grade powder-coated aluminium sliding doors (lockable) with toughened & laminated safety glass (energy efficient). | Windows / Sliding Doors | - Tinted glazing in commercial grade powder coated aluminium frames/suites. Screens / Gates - Powder coated aluminium, or steel battened screens and gates. - External lighting to be vandal proof, recessed LED batten, or circular downlight fixtures External Lighting with movement activated sensors. Notes: Refer to specific Element Data Sheets for details of; finishes, furniture, fixtures and fittings.



SIDE ELEVATION

FIELD ELEVATION



REAR ELEVATION

27.09.18
01.11.18
06.12.18

THIS DRAWING IS TO BE READ IN CONJUNCTION WITH DETAILS AND SPECIFICATIONS PREPARED BY LAT27 PTY LTD. PRIOR TO UNDERTAKING ANY CONSTRUCTION, ANY CONFLICTS THAT EXIST ON THIS DRAWING, OR ADVICE AND DIRECTION REQUIRED SHOULD BE

SOUGHT FROM LAT27 PTY LTD. 1. ALL STRUCTURAL, CIVIL, HYDRAULIC AND ELECTRICAL INFORMATION INDICATED ON THIS DRAWING IS OUTSIDE THE DEFINED SCOPE OF LAT27. ALL CONSULTANT INFORMATION SHOWN IS FOR COORDINATION PURPOSES ONLY AND REFERENCE IS TO BE MADE TO THE RELEVANT CONSULTANTS DRAWINGS AND

SPECIFICATIONS ACCORDINGLY FOR CONSTRUCTION. 2. FIGURED DIMENSIONS TAKE PRECEDENCE OVER SCALED.

3. CHECK ALL DIMENSIONS ON SITE PRIOR TO COMMENCEMENT OF

4. ALL NECESSARY CARE IS TO BE TAKEN BY THE CONTRACTOR TO ENSURE FIRE ANTS DO NOT ENTER THE SITE VIA EQUIPMENT, MATERIALS AND PLANT SUPPLY. IMPLEMENTATION OF A DPI APPROVED MANAGEMENT PLAN SHOULD BE ALLOWED FOR IF

5. ALL PLANT STOCK & MULCH SUPPLIED TO SITE SHOULD BE FREE FROM MYRTLE RUST AS PER QLD LEGISLATION. IF INFECTION IS SUSPECTED CONTACT BIOSECURITY QUEENSLAND ON 13 25 23 OR ONLINE AT HTTP://WWW.DAFF.QLD.GOV.AU/4790\_20842.HTM AND FOLLOW ALL DIRECTIONS AS REQUIRED.

© COPYRIGHT LAT27 PTY LTD ALL RIGHTS RESERVED. THIS DRAWING MAY NOT BE PRODUCED OR TRANSMITTED IN ANY FORM OR BY ANY MEANS IN PART OR IN WHOLE WITHOUT THE WRITTEN PERMISSION OF LAT27 PTY LTD

NOT FOR CONSTRUCTION
----------------------



LOGAN CITY COUNCIL

PROJECT TITLE SPORTING FACILITIES **DEVELOPMENT PLAN** 

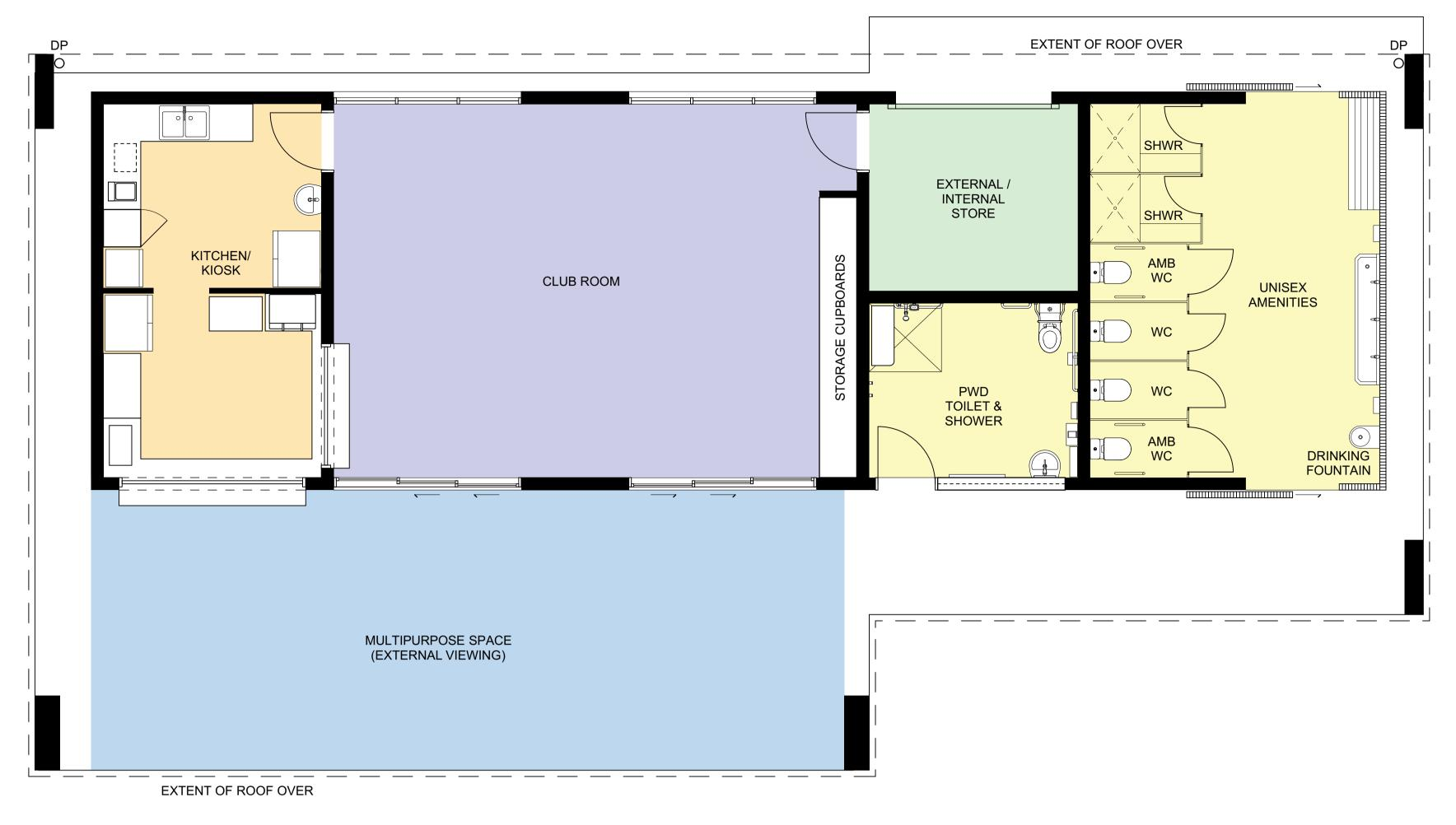
DRAWING TITLE CLUBHOUSE - LOCAL CAT A & REGIONAL - ELEVATIONS

PROJECT No.	18041.01	DRAWN BY LJ
SCALE	1:100	VERIFIER JI

SCALE BAR 

SCALE 1:200 @ A3

DRAWING No. REVISION 18041-A-CA110



CLUBHOUSE LOCAL - CATEGORY B - OVERALL PLAN

CLUBHOUSE CONSTRUCTION - Typical (Shell Only)		
Elements	Details	
Floors	- Insitu reinforced concrete	
Walls & Columns	<ul> <li>Reinforced concrete blockwork (render and paint finish)</li> <li>Lightweight galvanised steel framing with; face brick cladding, painted cfc, or Colorbond profiled steel cladding.</li> <li>Internal cladding system; insulation with plasterboard or cfc sheet lining.</li> </ul>	
Roofs & Rooflights	<ul> <li>Insulated metal deck roofing or composite insulated metal deck roofing (Bondor or equivalent).</li> <li>Powder-coated metal downpipes (DP) and rainwater goods.</li> <li>Painted cfc or sealed exterior quality ply linings to soffits.</li> <li>Rooflights (RF); Proprietary polycarbonate rooflights to deep plan areas.</li> </ul>	
Doors	<ul> <li>Exterior quality hardwood, solid core doors (painted) with commercial grade stainless steel hardware and kickplates.</li> <li>Powder-coated steel or aluminium battened metal security gates (lockable)</li> <li>Commercial grade powder-coated aluminium sliding doors (lockable) with toughened &amp; laminated safety glass (energy efficient).</li> </ul>	
Windows	- Commercial grade powder-coated aluminium windows (lockable) with toughened & laminated safety glass (energy efficient) - High-level, obscure glass louvres in powder-coated aluminium frame to Amenities areas and Change Rooms assisting with natural ventilation and daylighting.	
	Notes:	
Refer to specific Element Data Sheets for details of; finishes, furniture, fixtures and fittings.		

REV	DESCRIPTION	DATE
Α	DRAFT CLIENT REVIEW	23.08.18
В	DRAFT CLIENT REVIEW	24.08.18
С	DRAFT CLIENT REVIEW	12.09.18
D	CLIENT REVIEW	24.09.18
E	CLIENT REVIEW	01.11.18
F	CLIENT REVIEW	06.12.18

THIS DRAWING IS TO BE READ IN CONJUNCTION WITH DETAILS AND SPECIFICATIONS PREPARED BY LAT27 PTY LTD. PRIOR TO UNDERTAKING ANY CONSTRUCTION, ANY CONFLICTS THAT EXIST ON THIS DRAWING, OR ADVICE AND DIRECTION REQUIRED SHOULD BE SOUGHT FROM LAT27 PTY LTD.

1. ALL STRUCTURAL, CIVIL, HYDRAULIC AND ELECTRICAL INFORMATION INDICATED ON THIS DRAWING IS OUTSIDE THE DEFINED SCOPE OF LAT27. ALL CONSULTANT INFORMATION SHOWN IS FOR COORDINATION PURPOSES ONLY AND REFERENCE IS TO BE MADE TO THE RELEVANT CONSULTANTS DRAWINGS AND

SPECIFICATIONS ACCORDINGLY FOR CONSTRUCTION.

2. FIGURED DIMENSIONS TAKE PRECEDENCE OVER SCALED.

3. CHECK ALL DIMENSIONS ON SITE PRIOR TO COMMENCEMENT OF

4. ALL NECESSARY CARE IS TO BE TAKEN BY THE CONTRACTOR TO ENSURE FIRE ANTS DO NOT ENTER THE SITE VIA EQUIPMENT, MATERIALS AND PLANT SUPPLY. IMPLEMENTATION OF A DPI APPROVED MANAGEMENT PLAN SHOULD BE ALLOWED FOR IF REQUIRED.

5. ALL PLANT STOCK & MULCH SUPPLIED TO SITE SHOULD BE FREE FROM MYRTLE RUST AS PER QLD LEGISLATION. IF INFECTION IS SUSPECTED CONTACT BIOSECURITY QUEENSLAND ON 13 25 23 OR ONLINE AT HTTP://WWW.DAFF.QLD.GOV.AU/4790\_20842.HTM AND FOLLOW ALL DIRECTIONS AS REQUIRED.

© COPYRIGHT LAT27 PTY LTD ALL RIGHTS RESERVED. THIS DRAWING MAY NOT BE PRODUCED OR TRANSMITTED IN ANY FORM OR BY ANY MEANS IN PART OR IN WHOLE WITHOUT THE WRITTEN PERMISSION OF LAT27 PTY LTD

# NOT FOR CONSTRUCTION



SPORTING FACILITIES
DEVELOPMENT PLAN

CLUBHOUSE - LOCAL CAT B OVERALL PLAN

PROJECT No.	18041.01	DRAWN BY LJ
SCALE	1:50	VERIFIER JI
COALEBAB		

SCALE BAR

SCALE 1:50 @ A1
0m 0.5 1.0 1.5 2.0 2.5

**CLUBHOUSE** 

**Local - Category B** 

**Details** 

- All toilets unisex with direct external access.

Min 4 WC cubicles, including 2 ambulant cubicles.Nominal 2 unisex showers, cubicles and benches.

- Compliant PWD WC and shower with fold down change

- 10m2 Kiosk and 10m2 Kitchen area both with stainless steel

- Multipurpose space with direct views and access to playing

- Cupboard storage (trophy cabinets, projector screen)

- Covered spectator viewing, adjacent to Club Room

All-purpose store for playing equipmentExternal roller shutter door.Internal access to Club Room via single swing door.

- External hand wash sinks/trough, bench and drinking

- External access with metal battened screens and

- External grade roller shutter over external counter.

Servery hatch and counter facing Club Room.Direct views to playing fields.

securable/lockable gates.

benches and servery spaces.

- Adjacent to Kitchen/Kiosk.

- Maximise views to playing fields

- Storage of tables and chairs.

Notes:

1. The unisex amenities including 4 pedestals, 2 showers and 1 PWD are designed to meet the BCA

2. There is no requirement to provide change rooms for sports within this hierarchy, 2 showers for

3. The kitchen/kiosk layout is indicative of a non-licensable kitchen and should be designed to meet the specific requirements outlined in the *Food Act 2006* and related legislation including the *Aus/NZ Safe Food Australia Standard 3.2.3 Food Premises and Equipment.* 

Min Internal Area

20m2

50m2

50m2

10m2

and AS1428.1 - 2010 and AS1428.2 - 1998 requirements for 240 patrons.

use by individual competitors are provided in the unisex amenities.

Elements

Spectator and Player Amenities

Kitchen & Kiosk

Club Room

External Covered Viewing Area

External / Internal

Storage

SCALE 1:100 @ A3

DRAWING No.

18041-A-CB100

F

REVISION


LOGAN CITY COUNCIL



FIELD ELEVATION



**REAR ELEVATION** 





SIDE ELEVATION SIDE ELEVATION

REV	DESCRIPTION	DATE
Α	DRAFT CLIENT REVIEW	12.09.18
В	CLIENT REVIEW	24.09.18
С	CLIENT REVIEW	01.11.18
D	CLIENT REVIEW	06.12.18

- THIS DRAWING IS TO BE READ IN CONJUNCTION WITH DETAILS AND SPECIFICATIONS PREPARED BY LAT27 PTY LTD. PRIOR TO UNDERTAKING ANY CONSTRUCTION, ANY CONFLICTS THAT EXIST ON THIS DRAWING, OR ADVICE AND DIRECTION REQUIRED SHOULD BE
- SOUGHT FROM LAT27 PTY LTD.

  1. ALL STRUCTURAL, CIVIL, HYDRAULIC AND ELECTRICAL INFORMATION INDICATED ON THIS DRAWING IS OUTSIDE THE DEFINED SCOPE OF LAT27. ALL CONSULTANT INFORMATION SHOWN IS FOR COORDINATION PURPOSES ONLY AND REFERENCE IS TO BE MADE TO THE RELEVANT CONSULTANTS DRAWINGS AND
- SPECIFICATIONS ACCORDINGLY FOR CONSTRUCTION.

  2. FIGURED DIMENSIONS TAKE PRECEDENCE OVER SCALED.
- 3. CHECK ALL DIMENSIONS ON SITE PRIOR TO COMMENCEMENT OF
- 4. ALL NECESSARY CARE IS TO BE TAKEN BY THE CONTRACTOR TO ENSURE FIRE ANTS DO NOT ENTER THE SITE VIA EQUIPMENT, MATERIALS AND PLANT SUPPLY. IMPLEMENTATION OF A DPI APPROVED MANAGEMENT PLAN SHOULD BE ALLOWED FOR IF REQUIRED.
- 5. ALL PLANT STOCK & MULCH SUPPLIED TO SITE SHOULD BE FREE FROM MYRTLE RUST AS PER QLD LEGISLATION. IF INFECTION IS SUSPECTED CONTACT BIOSECURITY QUEENSLAND ON 13 25 23 OR ONLINE AT HTTP://WWW.DAFF.QLD.GOV.AU/4790\_20842.HTM AND FOLLOW ALL DIRECTIONS AS REQUIRED.
- © COPYRIGHT LAT27 PTY LTD ALL RIGHTS RESERVED. THIS DRAWING MAY NOT BE PRODUCED OR TRANSMITTED IN ANY FORM OR BY ANY MEANS IN PART OR IN WHOLE WITHOUT THE WRITTEN PERMISSION OF LAT27 PTY LTD



LOGAN CITY COUNCIL

SPORTING FACILITIES
DEVELOPMENT PLAN

DRAWING TITLE

CLUBHOUSE - LOCAL CAT B ELEVATIONS

PROJECT No.	18041.01	DRAWN BY	LJ
SCALE	1:50	VERIFIER	JI
SCALE BAR	) @ A1		

SCALE BAR
SCALE 1:50 @ A1
0m 0.5 1.0 1.5 2.0 2.5
SCALE 1:100 @ A3

**CLUBHOUSE** 

- Powder-coated metal downpipes (DP) and rainwater goods.

Painted cfc or sealed exterior quality ply linings to soffits.Rooflights (RF); Proprietary polycarbonate rooflights.

Colorbond profiled steel cladding.Rendered concrete blockwork, painted.

steel hardware and kickplates.

with movement activated sensors.

Refer to specific Element Data Sheets for details of; finishes, furniture, fixtures and fittings.

& laminated safety glass (energy efficient).

| Windows / Sliding Doors | - Tinted glazing in commercial grade powder coated aluminium frames/suites.

- Powder coated aluminium, or steel battened screens and gates.

Notes:

- cfc, painted

Elements

Roofs & Rooflights

Doors

Screens / Gates

External Lighting

**CONSTRUCTION - Typical (External Facades)** 

Details

- Insulated metal deck roofing or composite insulated metal deck roofing (Bondor or

- Exterior quality hardwood, solid core doors (painted) with commercial grade stainless

- Commercial grade powder-coated aluminium sliding doors (lockable) with toughened

- External lighting to be vandal proof, recessed LED batten, or circular downlight fixtures

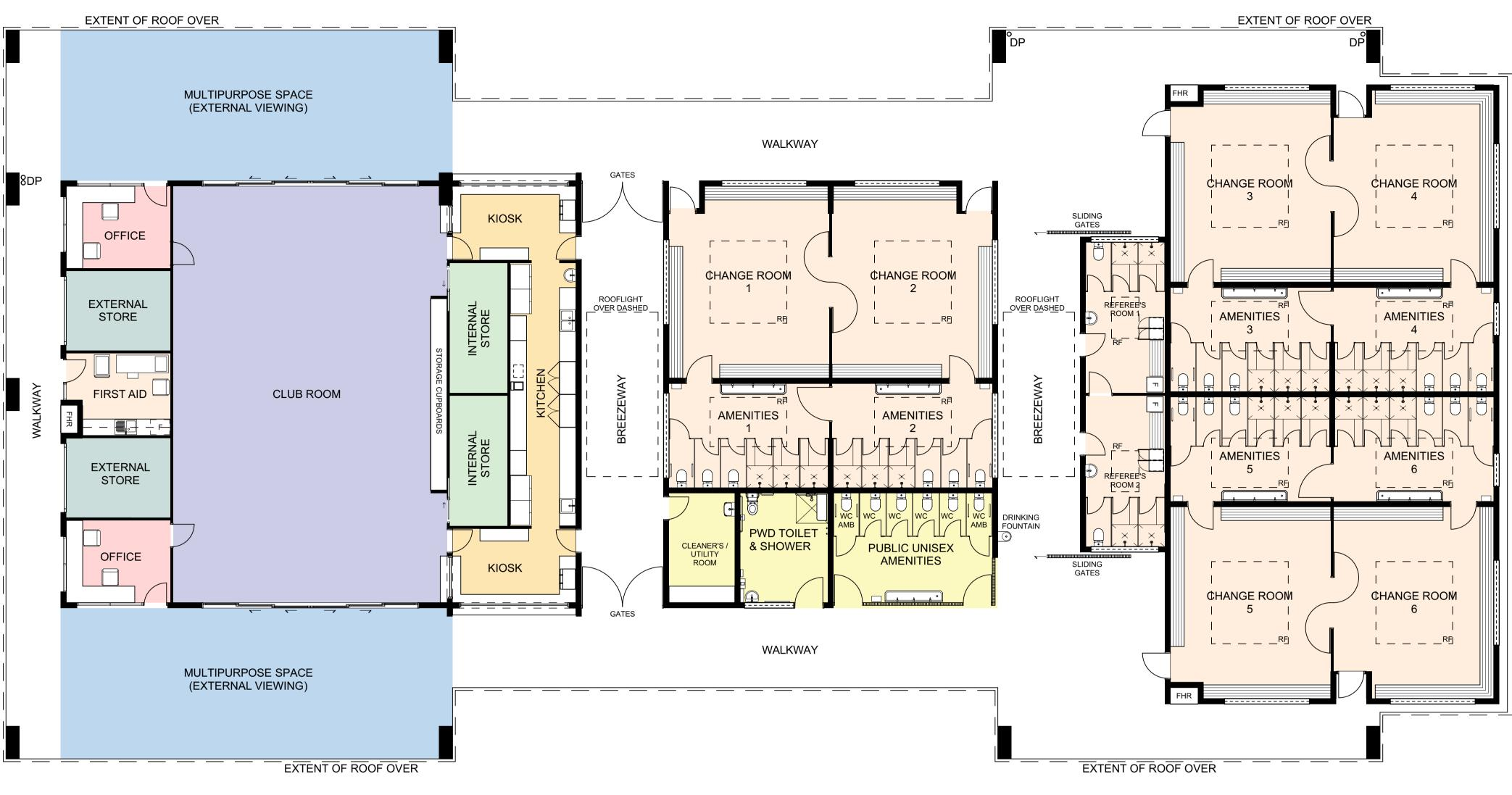
- Powder-coated steel or aluminium battened metal security gates (lockable)

SCALE 1:100 @ A3

DRAWING No.

18041-A-CB110

REVISION
D



MULTI-USE - OVERALL PLAN

CLUBHOUSE CONSTRUCTION - Typical (Shell Only)		
Elements	Details	
Floors	- Insitu reinforced concrete	
Walls & Columns	<ul> <li>Reinforced concrete blockwork (render and paint finish)</li> <li>Lightweight galvanised steel framing with; face brick cladding, painted cfc, or Colorbond profiled steel cladding.</li> <li>Internal cladding system; insulation with plasterboard or cfc sheet lining.</li> </ul>	
Roofs & Rooflights	<ul> <li>Insulated metal deck roofing or composite insulated metal deck roofing (Bondor or equivalent).</li> <li>Powder-coated metal downpipes (DP) and rainwater goods.</li> <li>Painted cfc or sealed exterior quality ply linings to soffits.</li> <li>Rooflights (RF); Proprietary polycarbonate rooflights to deep plan areas.</li> </ul>	
Doors	<ul> <li>Exterior quality hardwood, solid core doors (painted) with commercial grade stainless steel hardware and kickplates.</li> <li>Powder-coated steel or aluminium battened metal security gates (lockable)</li> <li>Commercial grade powder-coated aluminium sliding doors (lockable) with toughened &amp; laminated safety glass (energy efficient).</li> </ul>	
Windows	- Commercial grade powder-coated aluminium windows (lockable) with toughened & laminated safety glass (energy efficient) - High-level, obscure glass louvres in powder-coated aluminium frame to Amenities areas and Change Rooms assisting with natural ventilation and daylighting.	
	Notes:	
Refer to specific Element Data Sheets for details of; finishes, furniture, fixtures and fittings.		

THIS DRAWING IS TO BE READ IN CONJUNCTION WITH DETAILS AND

THIS DRAWING, OR ADVICE AND DIRECTION REQUIRED SHOULD BE

INFORMATION INDICATED ON THIS DRAWING IS OUTSIDE THE

DEFINED SCOPE OF LAT27. ALL CONSULTANT INFORMATION

SHOWN IS FOR COORDINATION PURPOSES ONLY AND REFERENCE

SPECIFICATIONS PREPARED BY LAT27 PTY LTD. PRIOR TO

1. ALL STRUCTURAL, CIVIL, HYDRAULIC AND ELECTRICAL

SPECIFICATIONS ACCORDINGLY FOR CONSTRUCTION.

2. FIGURED DIMENSIONS TAKE PRECEDENCE OVER SCALED.

4. ALL NECESSARY CARE IS TO BE TAKEN BY THE CONTRACTOR TO
ENSURE FIRE ANTS DO NOT ENTER THE SITE VIA EQUIPMENT,
MATERIALS AND PLANT SUPPLY. IMPLEMENTATION OF A DPI
APPROVED MANAGEMENT PLAN SHOULD BE ALLOWED FOR IF
REQUIRED.

5. ALL PLANT STOCK & MULCH SUPPLIED TO SITE SHOULD BE FREE FROM MYRTLE RUST AS PER QLD LEGISLATION. IF INFECTION IS SUSPECTED CONTACT BIOSECURITY QUEENSLAND ON 13 25 23 OR ONLINE AT HTTP://WWW.DAFF.QLD.GOV.AU/4790\_20842.HTM AND

© COPYRIGHT LAT27 PTY LTD ALL RIGHTS RESERVED. THIS DRAWING MAY NOT BE PRODUCED OR TRANSMITTED IN ANY FORM OR BY ANY MEANS IN PART OR IN WHOLE WITHOUT THE WRITTEN PERMISSION OF LAT27 PTY LTD

NOT FOR CONSTRUCTION
----------------------

LOGAN CITY COUNCIL

SPORTING FACILITIES DEVELOPMENT PLAN

**DRAWING TITLE** 

PROJECT No.	18041.01	DRAWN BY LJ
SCALE	1:100	VERIFIER JI
SCALE BAR		

SCALE	1:100		VERIFIER	J
SCALE BAR				
	100 @ A1	2.0	0.5	

SCALE 1:200 @ A3

DRAWING No. REVISION 18041-A-CM100

CTOR TO MENT, DPI OR IF	NOT FOR CONSTRUCT
OK II	

**CLIENT REVIEW** 01.11.18 UNDERTAKING ANY CONSTRUCTION, ANY CONFLICTS THAT EXIST ON 06.12.18 **CLIENT REVIEW** SOUGHT FROM LAT27 PTY LTD.

REV DESCRIPTION

IS TO BE MADE TO THE RELEVANT CONSULTANTS DRAWINGS AND FOLLOW ALL DIRECTIONS AS REQUIRED. 3. CHECK ALL DIMENSIONS ON SITE PRIOR TO COMMENCEMENT OF

CLUBHOUSE - MULTI-USE -OVERALL PLAN

WALKWAY	FIRST AID  CLUB ROOM  EXTERNAL STORE	AMENITIES  AMENITIES  AMENITIES  AMENITIES  AMENITIES  AMENITIES  AMENITIES  AMENITIES  AMENITIES  CHANGE ROOM  CHANGE ROOM  CHANGE ROOM  6
		WALKWAY
	MULTIPURPOSE SPACE (EXTERNAL VIEWING)	
		FHR
	EXTENT OF ROOF OVER	EXTENT OF ROOF OVER
CLUBHO	USE OVERALL BLAN	

Notes:
1. The unisex amenities including 6 pedestals + 1 PWD are designed to meet the BCA and AS1428.1 -
2010 and AS1428.2 - 1998 requirements for 400 patrons. An additional PWD shower may be required
subject to BCA certification requirements.

## 2. The player amenities including 3 WC's accommodates 20 males OR 30 females and the 3 showers accommodate 30 participants (regardless of gender).

CLUBHOUSE

**Multi-Use Clubhouse** 

change table.

lockable gates.

interconnecting dors.

- 10m2 First Aid Room

- Cupboard storage.

2 x Internal stores

**Details** 

- 1 compliant PWD WC and Shower room with fold down

- Wall mounted drinking fountain in adjacent breezeway. - External access with metal battened screens and secure /

- 10m2 Cleaners/Utility Room accomodating building services.

- Lockable double swing doors to change rooms to enable 6 x

- 2 x 15m2 Referees room with change space, bench seating, fridge, lockers, 2 shower cubicles, 1 WC cubicle and wash

- Multipurpose space with direct views and access to playing

- 2 x 75m2 Covered spectator viewing, adjacent to Club Room

- 2 x 10m2 offices with access from external walkway as well

- Adjacent to Kitchen/Kiosk, Office and Internal Storage.

- All toilets unisex with direct external access. - 2 WC cubicles and 2 ambulant WC cubicles

- 3 x 80m2 change rooms with dividing partition.

40m2 change room configuration (2400mm clear). - Change rooms have direct access to playing fields. - 3 x 40m2 amenities (toilets and showers) with dividable

doors in each area enabling 6 x 20m2 sized spaces. - Amenities have direct access to change rooms with

- 20m2 Kiosk spaces and 20m2 Kitchen area both with

Stainless steel benches and servery spaces. - Dual access from Walkway and Club Room.

- Servery hatch and counter facing Club Room.

- Roller shutter over external counter.

- Direct views to playing fields.

- Maximise views to playing fields

- External roller shutter door.

as internal access from Club Room. - Direct views to playing fields.

- Internal sliding door access to Club Room.

- 2 x All purpose store for playing equipment.

- External hand wash sinks/trough.

Min Internal Area

45m2

150m2

150m2

20m2

20m2

20m2

Elements

Public Unisex

Amenities

Change Rooms and

Supporting Player

Amenities

Kitchen & Kiosk

Club Room

**External Covered** 

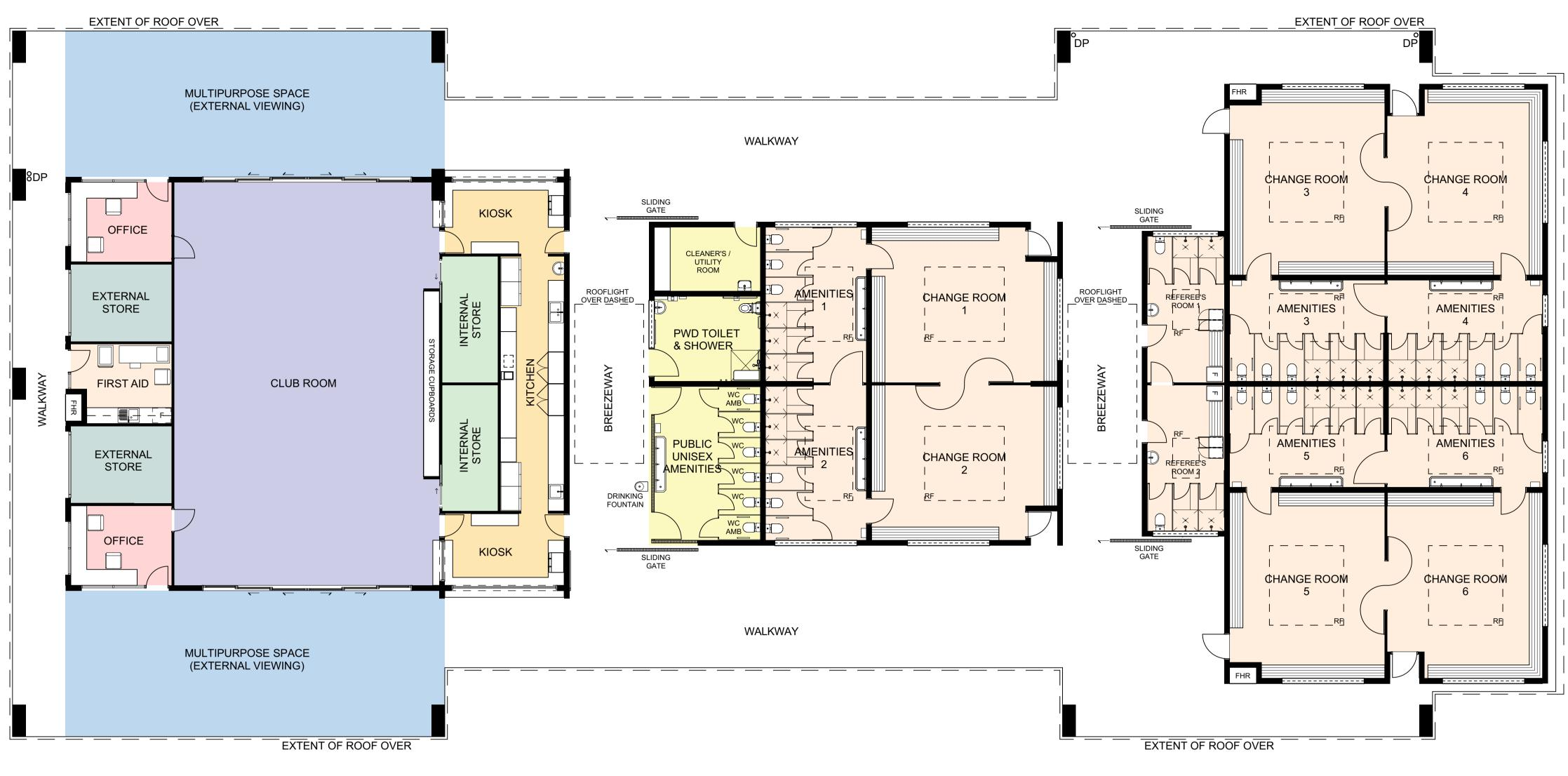
Viewing Area

Internal Storage

External Storage

Office

- 3. A minimum of 2 sets of change rooms should be developed to service 2 senior fields. An additional set of change rooms is not required until a fourth senior field is developed. Only 1 set of change rooms is required to service 1 senior playing field. The change rooms provided for this layout is based on each club having access to 2 senior fields.
- 4. Player amenities are required for all sports. Change rooms are only required for AFL, baseball, cricket, football, gridiron, hockey, rugby league, rugby union and softball.
- 5. The referee room layout provided in the layout (15m²) is the minimum area required and suitably sized for baseball, cricket, football, hockey, netball, rugby league, rugby union, softball and touch football. A larger size referee room (30m²) is required for AFL and gridiron. Final areas are a guide only and will need to be determined by individual club requirements.
- 6. The kitchen/kiosk layout is indicative of a licensable kitchen and should be designed to meet the specific requirements outlined in the Food Act 2006 and related legislation including the Food Safety Standard 3.2.3 Food Premises and Equipment.
- 7. The number of and location of Fire Hose Reels is indicative only and should be designed in accordance with the BCA and AS 2441.



CLUBHOUSE MULTI-USE - OVERALL PLAN

REV DESCRIPTION

CLIENT REVIEW

**CLIENT REVIEW** 

CLUBHOUSE CONSTRUCTION - Typical (Shell Only)			
Elements	Details		
Floors	- Insitu reinforced concrete		
Walls & Columns	Reinforced concrete blockwork (render and paint finish)     Lightweight galvanised steel framing with; face brick cladding, painted cfc, or Colorbond profiled steel cladding.     Internal cladding system; insulation with plasterboard or cfc sheet lining.		
Roofs & Rooflights	<ul> <li>Insulated metal deck roofing or composite insulated metal deck roofing (Bondor or equivalent).</li> <li>Powder-coated metal downpipes (DP) and rainwater goods.</li> <li>Painted cfc or sealed exterior quality ply linings to soffits.</li> <li>Rooflights (RF); Proprietary polycarbonate rooflights to deep plan areas.</li> </ul>		
Doors	<ul> <li>Exterior quality hardwood, solid core doors (painted) with commercial grade stainless steel hardware and kickplates.</li> <li>Powder-coated steel or aluminium battened metal security gates (lockable)</li> <li>Commercial grade powder-coated aluminium sliding doors (lockable) with toughened &amp; laminated safety glass (energy efficient).</li> </ul>		
Windows	- Commercial grade powder-coated aluminium windows (lockable) with toughened & laminated safety glass (energy efficient) - High-level, obscure glass louvres in powder-coated aluminium frame to Amenities areas and Change Rooms assisting with natural ventilation and daylighting.		
	Notes:		
Refer to specific Eleme	Refer to specific Element Data Sheets for details of; finishes, furniture, fixtures and fittings.		

01.11.18

06.12.18

THIS DRAWING IS TO BE READ IN CONJUNCTION WITH DETAILS AND

UNDERTAKING ANY CONSTRUCTION, ANY CONFLICTS THAT EXIST ON

THIS DRAWING, OR ADVICE AND DIRECTION REQUIRED SHOULD BE

INFORMATION INDICATED ON THIS DRAWING IS OUTSIDE THE

DEFINED SCOPE OF LAT27. ALL CONSULTANT INFORMATION

SHOWN IS FOR COORDINATION PURPOSES ONLY AND REFERENCE

IS TO BE MADE TO THE RELEVANT CONSULTANTS DRAWINGS AND

3. CHECK ALL DIMENSIONS ON SITE PRIOR TO COMMENCEMENT OF

SPECIFICATIONS PREPARED BY LAT27 PTY LTD. PRIOR TO

1. ALL STRUCTURAL, CIVIL, HYDRAULIC AND ELECTRICAL

SPECIFICATIONS ACCORDINGLY FOR CONSTRUCTION.

2. FIGURED DIMENSIONS TAKE PRECEDENCE OVER SCALED.

SOUGHT FROM LAT27 PTY LTD.

### 4. ALL NECESSARY CARE IS TO BE TAKEN BY THE CONTRACTOR TO ENSURE FIRE ANTS DO NOT ENTER T MATERIALS AND PLANT SUPPLY. IM APPROVED MANAGEMENT PLAN S REQUIRED.

5. ALL PLANT STOCK & MULCH SUPP FROM MYRTLE RUST AS PER QLD SUSPECTED CONTACT BIOSECURI ONLINE AT HTTP://WWW.DAFF.QLD.GOV.AU/4790\_20842.HTM AND FOLLOW ALL DIRECTIONS AS REQUIRED.

© COPYRIGHT LAT27 PTY LTD ALL RIGHTS RESERVED. THIS DRAWING MAY NOT BE PRODUCED OR TRANSMITTED IN ANY FORM OR BY ANY MEANS IN PART OR IN WHOLE WITHOUT THE WRITTEN PERMISSION OF LAT27 PTY LTD

LOGAN CITY COUNCIL

SPORTING FACILITIES DEVELOPMENT PLAN

CLUBHOUSE - MULTI-USE -

PROJECT No.	18041.01	DRAWN BY LJ
SCALE	1:100	VERIFIER JI

SCALE BAR SCALE 1:100 @ A1 0m 0.5 1.0 1.5 2.0 2.5

18041-A-CM101

CLUBHOUSE

**Multi-Use Clubhouse 'Option 2'** 

change table.

lockable gates.

interconnecting dors.

- 10m2 First Aid Room

Cupboard storage.

- 2 x Internal stores

Notes:

1. The unisex amenities including 6 pedestals + 1 PWD are designed to meet the BCA and AS1428.1 -2010 and AS1428.2 - 1998 requirements for 400 patrons. An additional PWD shower may be required

2. The player amenities including 3 WC's accommodates 20 males OR 30 females and the 3 showers

3. A minimum of 2 sets of change rooms should be developed to service 2 senior fields. An additional set

required to service 1 senior playing field. The change rooms provided for this layout is based on each club

4. Player amenities are required for all sports. Change rooms are only required for AFL, baseball, cricket,

5. The referee room layout provided in the layout (15m²) is the minimum area required and suitably sized for baseball, cricket, football, hockey, netball, rugby league, rugby union, softball and touch football. A larger size referee room (30m<sup>2</sup>) is required for AFL and gridiron. Final areas are a guide only and will need

7. The number of and location of Fire Hose Reels is indicative only and should be designed in accordance

6. The kitchen/kiosk layout is indicative of a licensable kitchen and should be designed to meet the specific requirements outlined in the Food Act 2006 and related legislation including the Food Safety

of change rooms is not required until a fourth senior field is developed. Only 1 set of change rooms is

**Details** 

- 1 compliant PWD WC and Shower room with fold down

- Wall mounted drinking fountain in adjacent breezeway. - External access with metal battened screens and secure /

- 10m2 Cleaners/Utility Room accomodating building services.

- Lockable double swing doors to change rooms to enable 6 x

- 2 x 15m2 Referees room with change space, bench seating,

- Multipurpose space with direct views and access to playing

- 2 x 75m2 Covered spectator viewing, adjacent to Club Room

- 2 x 10m2 offices with access from external walkway as well

- Adjacent to Kitchen/Kiosk, Office and Internal Storage.

fridge, lockers, 2 shower cubicles, 1 WC cubicle and wash

- 20m2 Kiosk spaces and 20m2 Kitchen area both with

Stainless steel benches and servery spaces.

- Dual access from Walkway and Club Room.

- Servery hatch and counter facing Club Room.

- Roller shutter over external counter.

- Direct views to playing fields.

- Maximise views to playing fields

- External roller shutter door.

as internal access from Club Room. - Direct views to playing fields.

- Internal sliding door access to Club Room.

- 2 x All purpose store for playing equipment.

- 3 x 40m2 amenities (toilets and showers) with dividable

- All toilets unisex with direct external access. - 2 WC cubicles and 2 ambulant WC cubicles

- 3 x 80m2 change rooms with dividing partition.

40m2 change room configuration (2400mm clear). - Change rooms have direct access to playing fields.

doors in each area enabling 6 x 20m2 sized spaces. - Amenities have direct access to change rooms with

- External hand wash sinks/trough.

Min Internal Area

45m2

40m2

150m2

150m2

20m2

20m2

20m2

Elements

Public Unisex

Amenities

Change Rooms and

Supporting Player

Amenities

Kitchen & Kiosk

Club Room

**External Covered** Viewing Area

Internal Storage

External Storage

Office

subject to BCA certification requirements.

having access to 2 senior fields.

with the BCA and AS 2441.

accommodate 30 participants (regardless of gender).

to be determined by individual club requirements.

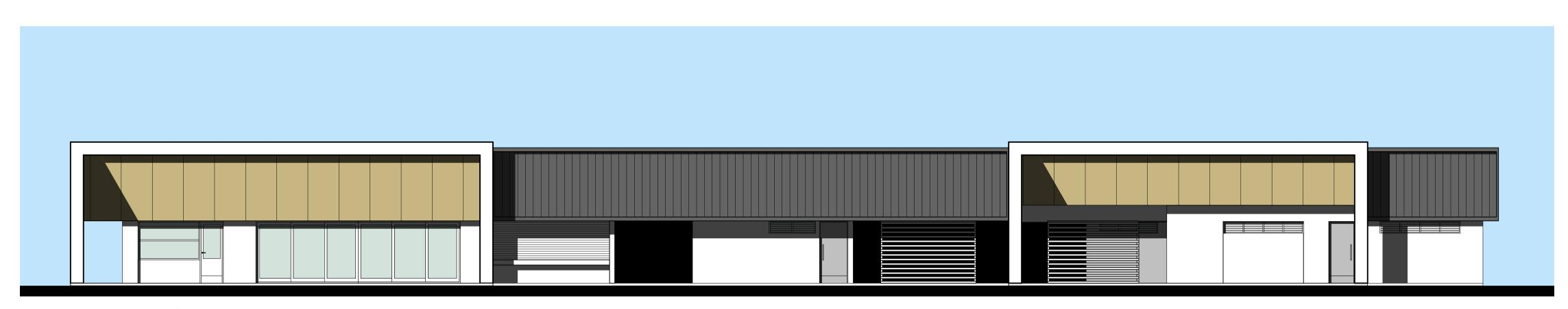
Standard 3.2.3 Food Premises and Equipment.

football, gridiron, hockey, rugby league, rugby union and softball.

SCALE 1:200 @ A3 DRAWING No. REVISION

ER THE SITE VIA EQUIPMENT, IMPLEMENTATION OF A DPI SHOULD BE ALLOWED FOR IF	NOT FOR CONSTRUC
PLIED TO SITE SHOULD BE FREE	
) LEGISLATION. IF INFECTION IS RITY QUEENSI AND ON 13 25 23 OR	07 3236 1086

DRAWING TITLE Level 5, 300 Ann Street **OVERALL PLAN 'OPTION 2'** 



FIELD ELEVATION



REAR ELEVATION





SIDE ELEVATION SIDE ELEVATION

REV	DESCRIPTION	DATE	T
Α	CLIENT REVIEW	01.11.18	S
В	CLIENT REVIEW	06.12.18	T S

THIS DRAWING IS TO BE READ IN CONJUNCTION WITH DETAILS AND SPECIFICATIONS PREPARED BY LAT27 PTY LTD. PRIOR TO UNDERTAKING ANY CONSTRUCTION, ANY CONFLICTS THAT EXIST ON THIS DRAWING, OR ADVICE AND DIRECTION REQUIRED SHOULD BE

SOUGHT FROM LAT27 PTY LTD. 1. ALL STRUCTURAL, CIVIL, HYDRAULIC AND ELECTRICAL INFORMATION INDICATED ON THIS DRAWING IS OUTSIDE THE DEFINED SCOPE OF LAT27. ALL CONSULTANT INFORMATION SHOWN IS FOR COORDINATION PURPOSES ONLY AND REFERENCE IS TO BE MADE TO THE RELEVANT CONSULTANTS DRAWINGS AND

SPECIFICATIONS ACCORDINGLY FOR CONSTRUCTION. 2. FIGURED DIMENSIONS TAKE PRECEDENCE OVER SCALED.

3. CHECK ALL DIMENSIONS ON SITE PRIOR TO COMMENCEMENT OF

4. ALL NECESSARY CARE IS TO BE TAKEN BY THE CONTRACTOR TO ENSURE FIRE ANTS DO NOT ENTER THE SITE VIA EQUIPMENT, MATERIALS AND PLANT SUPPLY. IMPLEMENTATION OF A DPI APPROVED MANAGEMENT PLAN SHOULD BE ALLOWED FOR IF

5. ALL PLANT STOCK & MULCH SUPPLIED TO SITE SHOULD BE FREE FROM MYRTLE RUST AS PER QLD LEGISLATION. IF INFECTION IS SUSPECTED CONTACT BIOSECURITY QUEENSLAND ON 13 25 23 OR ONLINE AT HTTP://WWW.DAFF.QLD.GOV.AU/4790\_20842.HTM AND FOLLOW ALL DIRECTIONS AS REQUIRED.

© COPYRIGHT LAT27 PTY LTD ALL RIGHTS RESERVED. THIS DRAWING MAY NOT BE PRODUCED OR TRANSMITTED IN ANY FORM OR BY ANY MEANS IN PART OR IN WHOLE WITHOUT THE WRITTEN PERMISSION OF LAT27 PTY LTD

NOT FOR CONSTRUCTION
----------------------



LOGAN CITY COUNCIL

PROJECT TITLE SPORTING FACILITIES **DEVELOPMENT PLAN** 

DRAWING TITLE CLUBHOUSE - MULTI-USE -**ELEVATIONS** 

PROJECT No.	18041.01	DRAWN BY LJ
SCALE	1:100	VERIFIER JI
SCALE BAR		

18041-A-CM110

**CLUBHOUSE** 

- Powder-coated metal downpipes (DP) and rainwater goods.

Painted cfc or sealed exterior quality ply linings to soffits.Rooflights (RF); Proprietary polycarbonate rooflights.

- Colorbond profiled steel cladding. - Rendered concrete blockwork, painted.

steel hardware and kickplates.

with movement activated sensors.

Refer to specific Element Data Sheets for details of; finishes, furniture, fixtures and fittings.

& laminated safety glass (energy efficient).

| Windows / Sliding Doors | - Tinted glazing in commercial grade powder coated aluminium frames/suites.

- Powder coated aluminium, or steel battened screens and gates.

Notes:

- cfc, painted

Elements

Roofs & Rooflights

Doors

Screens / Gates

External Lighting

**CONSTRUCTION - Typical (External Facades)** 

Details

- Insulated metal deck roofing or composite insulated metal deck roofing (Bondor or

- Exterior quality hardwood, solid core doors (painted) with commercial grade stainless

- Commercial grade powder-coated aluminium sliding doors (lockable) with toughened

- External lighting to be vandal proof, recessed LED batten, or circular downlight fixtures

- Powder-coated steel or aluminium battened metal security gates (lockable)

SCALE 1:200 @ A3 DRAWING No. REVISION



CLUBHOUSE STATE LEVEL - OVERALL PLAN

REV DESCRIPTION

CLIENT REVIEW

**CLIENT REVIEW** 

CLUBHOUSE CONSTRUCTION - Typical (Shell Only)		
Elements	Details	
Floors	- Insitu reinforced concrete	
Walls & Columns	Reinforced concrete blockwork (render and paint finish)     Lightweight galvanised steel framing with; face brick cladding, painted cfc, or Colorbond profiled steel cladding.     Internal cladding system; insulation with plasterboard or cfc sheet lining.	
Roofs & Rooflights	<ul> <li>Insulated metal deck roofing or composite insulated metal deck roofing (Bondor or equivalent).</li> <li>Powder-coated metal downpipes (DP) and rainwater goods.</li> <li>Painted cfc or sealed exterior quality ply linings to soffits.</li> <li>Rooflights (RF); Proprietary polycarbonate rooflights to deep plan areas.</li> </ul>	
Doors	<ul> <li>Exterior quality hardwood, solid core doors (painted) with commercial grade stainless steel hardware and kickplates.</li> <li>Powder-coated steel or aluminium battened metal security gates (lockable)</li> <li>Commercial grade powder-coated aluminium sliding doors (lockable) with toughened &amp; laminated safety glass (energy efficient).</li> </ul>	
Windows	- Commercial grade powder-coated aluminium windows (lockable) with toughened & laminated safety glass (energy efficient) - High-level, obscure glass louvres in powder-coated aluminium frame to Amenities areas and Change Rooms assisting with natural ventilation and daylighting.	
Notes:		
Refer to specific Element Data Sheets for details of; finishes, furniture, fixtures and fittings.		

01.11.18

06.12.18

THIS DRAWING IS TO BE READ IN CONJUNCTION WITH DETAILS AND

UNDERTAKING ANY CONSTRUCTION, ANY CONFLICTS THAT EXIST ON

THIS DRAWING, OR ADVICE AND DIRECTION REQUIRED SHOULD BE

INFORMATION INDICATED ON THIS DRAWING IS OUTSIDE THE

DEFINED SCOPE OF LAT27. ALL CONSULTANT INFORMATION

SHOWN IS FOR COORDINATION PURPOSES ONLY AND REFERENCE

IS TO BE MADE TO THE RELEVANT CONSULTANTS DRAWINGS AND

3. CHECK ALL DIMENSIONS ON SITE PRIOR TO COMMENCEMENT OF

SPECIFICATIONS PREPARED BY LAT27 PTY LTD. PRIOR TO

1. ALL STRUCTURAL, CIVIL, HYDRAULIC AND ELECTRICAL

SPECIFICATIONS ACCORDINGLY FOR CONSTRUCTION.

2. FIGURED DIMENSIONS TAKE PRECEDENCE OVER SCALED.

SOUGHT FROM LAT27 PTY LTD.

### 4. ALL NECESSARY CARE IS TO BE TAKEN BY THE CONTRACTOR TO ENSURE FIRE ANTS DO NOT ENTER THE SITE VIA EQUIPMENT, MATERIALS AND PLANT SUPPLY. IMPLEMENTATION OF A DPI APPROVED MANAGEMENT PLAN SHOULD BE ALLOWED FOR IF

- 5. ALL PLANT STOCK & MULCH SUPPLIED TO SITE SHOULD BE FREE FROM MYRTLE RUST AS PER QLD LEGISLATION. IF INFECTION IS SUSPECTED CONTACT BIOSECURITY QUEENSLAND ON 13 25 23 OR ONLINE AT HTTP://WWW.DAFF.QLD.GOV.AU/4790\_20842.HTM AND FOLLOW ALL DIRECTIONS AS REQUIRED.
- © COPYRIGHT LAT27 PTY LTD ALL RIGHTS RESERVED. THIS DRAWING MAY NOT BE PRODUCED OR TRANSMITTED IN ANY FORM OR BY ANY MEANS IN PART OR IN WHOLE WITHOUT THE WRITTEN PERMISSION OF LAT27 PTY LTD



LOGAN CITY COUNCIL

PROJECT TITLE SPORTING FACILITIES DEVELOPMENT PLAN

with the BCA and AS 2441.

DRAWING TITLE

PROJECT No.	18041.01	DRAWN BY	LJ
SCALE	1:100	VERIFIER	JI
SCALE BAR			

SCALE 1:100 @ A1 0m 0.5 1.0 1.5 2.0 2.5

CLUBHOUSE

**State Level** 

change table.

lockable gates.

- 15m2 Parents' Room

**Details** 

- 1 compliant PWD WC and Shower room with fold down

- Wall mounted drinking fountain in adjacent breezeway.

- External access with metal battened screens and secure /

- 8m2 Cleaners/Utility Room accomodating building services.

- Lockable double swing doors to change rooms to enable 6 x

- 1 x 40m2 amenities (toilets and showers) with dividable

- 15m2 Referees room with change space, bench seating, fridge, lockers, 2 shower cubicles, 1 WC cubicle and wash

- 10m2 Kiosk and 30m2 Kitchen area both with Stainless steel

- Multipurpose space with direct views and access to playing

- Adjacent to Kitchen/Kiosk, Office and Internal Storage.

- Access from external walkway as well as internal access

- Covered spectator viewing, adjacent to Club Room

- Internal sliding door access to Club Room.

- Single point access from rear external walkway

- All purpose store for playing equipment.

doors in each area enabling 2 x 20m2 sized spaces.

- Amenities have direct access to change rooms with

- 10m2 First Aid Room & 10m2 Drug Testing Room.

- Dual access from Walkway and Club Room.

Servery hatch and counter facing Club Room.

- Roller shutter over external counter.

- All toilets unisex with direct external access. - 2 WC cubicles and 2 ambulant WC cubicles

- 3 x 80m2 change rooms with dividing partition.

40m2 change room configuration (2400mm clear). - Change rooms have direct access to playing fields.

- 4 x 20m2 amenities (toilets and showers)

interconnecting doors where allowable.

benches and servery spaces.

- Direct views to playing fields.

- Maximise views to playing fields

- External roller shutter door.

- Direct views to playing fields. - 10m2 Meeting Room (MR).

- Cupboard storage.

- Internal store

from Club Room.

Notes:

1. The unisex amenities including 6 pedestals + 1 PWD + 1 parent's room are designed to meet the BCA and AS1428.1 - 2010 and AS1428.2 - 1998 requirements for 500 patrons. An additional PWD shower may

2. The player amenities including 3 WC's accommodates 20 males OR 30 females and the 3 showers

3. A minimum of 2 sets of change rooms should be developed to service 2 senior fields. An additional set

of change rooms is not required until a fourth senior field is developed. Only 1 set of change rooms is required to service 1 senior playing field. This layout provides 1 set of change rooms at 80m<sup>2</sup> and 1 set of

4. This layout is based on a State level club undertaking training and competition at the same venue. If State level training only is conducted, then a drug testing room is not required. If State level competition

5. Player amenities are required for all sports. Change rooms are only required for AFL, baseball, cricket,

6. The referee room layout provided in the layout (15m²) is the minimum area required and suitably sized for baseball, cricket, football, hockey, netball, rugby league, rugby union, softball and touch football. A larger size referee room (30m<sup>2</sup>) is required for AFL and gridiron. Final areas are a guide only and will need

specific requirements outlined in the Food Act 2006 and related legislation including the the Food Safety

8. The number of and location of Fire Hose Reels is indicative only and should be designed in accordance

7. The kitchen/kiosk layout is indicative of a licensable kitchen and should be designed to meet the

9. Additional mechanical ventilation to walkways may be required, subject to detailed design.

change rooms at 40m<sup>2</sup>. The 80m<sup>2</sup> change room can be divided into 2 x 40m<sup>2</sup> change rooms.

- External hand wash sinks/trough.

Min Internal Area

395m2

150m2

100m2

15m2

15m2

40m2

be required subject to BCA certification requirements.

accommodate 30 participants (regardless of gender).

only is conducted, then a gym is not required.

to be determined by individual club requirements.

Standard 3.2.3 Food Premises and Equipment.

football, gridiron, hockey, rugby league, rugby union and softball.

Elements

**Public Unisex** 

Amenities

Change Rooms and

Supporting Player

Amenities

Kitchen & Kiosk

Club Room

**External Covered** 

Viewing Area

Internal Storage

External Storage

Office

Gym

SCALE 1:200 @ A3 DRAWING No. REVISION 18041-A-CS100

NOT FOR CONSTRUCTION	L

CLUBHOUSE - STATE LEVEL -**OVERALL PLAN** 

07 2220 4000	
07 3236 1086	
Level 5, 300 Ann Street	
Brisbane, Qld 4000	



FIELD ELEVATION



REAR ELEVATION





SIDE ELEVATION

REV	DESCRIPTION	DATE	T
Α	CLIENT REVIEW	01.11.18	U.
В	CLIENT REVIEW	06.12.18	S

THIS DRAWING IS TO BE READ IN CONJUNCTION WITH DETAILS AND SPECIFICATIONS PREPARED BY LAT27 PTY LTD. PRIOR TO UNDERTAKING ANY CONSTRUCTION, ANY CONFLICTS THAT EXIST ON THIS DRAWING, OR ADVICE AND DIRECTION REQUIRED SHOULD BE

SOUGHT FROM LAT27 PTY LTD.

1. ALL STRUCTURAL, CIVIL, HYDRAULIC AND ELECTRICAL INFORMATION INDICATED ON THIS DRAWING IS OUTSIDE THE DEFINED SCOPE OF LAT27. ALL CONSULTANT INFORMATION SHOWN IS FOR COORDINATION PURPOSES ONLY AND REFERENCE IS TO BE MADE TO THE RELEVANT CONSULTANTS DRAWINGS AND

SPECIFICATIONS ACCORDINGLY FOR CONSTRUCTION.

2. FIGURED DIMENSIONS TAKE PRECEDENCE OVER SCALED.

3. CHECK ALL DIMENSIONS ON SITE PRIOR TO COMMENCEMENT OF

4. ALL NECESSARY CARE IS TO BE TAKEN BY THE CONTRACTOR TO ENSURE FIRE ANTS DO NOT ENTER THE SITE VIA EQUIPMENT, MATERIALS AND PLANT SUPPLY. IMPLEMENTATION OF A DPI APPROVED MANAGEMENT PLAN SHOULD BE ALLOWED FOR IF REQUIRED.

5. ALL PLANT STOCK & MULCH SUPPLIED TO SITE SHOULD BE FREE FROM MYRTLE RUST AS PER QLD LEGISLATION. IF INFECTION IS SUSPECTED CONTACT BIOSECURITY QUEENSLAND ON 13 25 23 OR ONLINE AT HTTP://WWW.DAFF.QLD.GOV.AU/4790\_20842.HTM AND FOLLOW ALL DIRECTIONS AS REQUIRED.

© COPYRIGHT LAT27 PTY LTD ALL RIGHTS RESERVED. THIS DRAWING MAY NOT BE PRODUCED OR TRANSMITTED IN ANY FORM OR BY ANY MEANS IN PART OR IN WHOLE WITHOUT THE WRITTEN PERMISSION OF LAT27 PTY LTD



LOGAN CITY COUNCIL

SPORTING FACILITIES
DEVELOPMENT PLAN

**ELEVATIONS** 

DRAWING TITLE

CLUBHOUSE - STATE LEVEL -

PROJECT No.	18041.01	DRAWN BY LJ	
SCALE	1:100	VERIFIER JI	•
SCALEBAR			•

SCALE BAR

SCALE 1:100 @ A1

0m 0.5 1.0 1.5 2.0 2.5

**CLUBHOUSE** 

- Powder-coated metal downpipes (DP) and rainwater goods.

Painted cfc or sealed exterior quality ply linings to soffits.Rooflights (RF); Proprietary polycarbonate rooflights.

Colorbond profiled steel cladding.Rendered concrete blockwork, painted.

steel hardware and kickplates.

with movement activated sensors.

Refer to specific Element Data Sheets for details of; finishes, furniture, fixtures and fittings.

& laminated safety glass (energy efficient).

| Windows / Sliding Doors | - Tinted glazing in commercial grade powder coated aluminium frames/suites.

- Powder coated aluminium, or steel battened screens and gates.

Notes:

- cfc, painted

Elements

Roofs & Rooflights

Doors

Screens / Gates

External Lighting

**CONSTRUCTION - Typical (External Facades)** 

Details

- Insulated metal deck roofing or composite insulated metal deck roofing (Bondor or

- Exterior quality hardwood, solid core doors (painted) with commercial grade stainless

- Commercial grade powder-coated aluminium sliding doors (lockable) with toughened

- External lighting to be vandal proof, recessed LED batten, or circular downlight fixtures

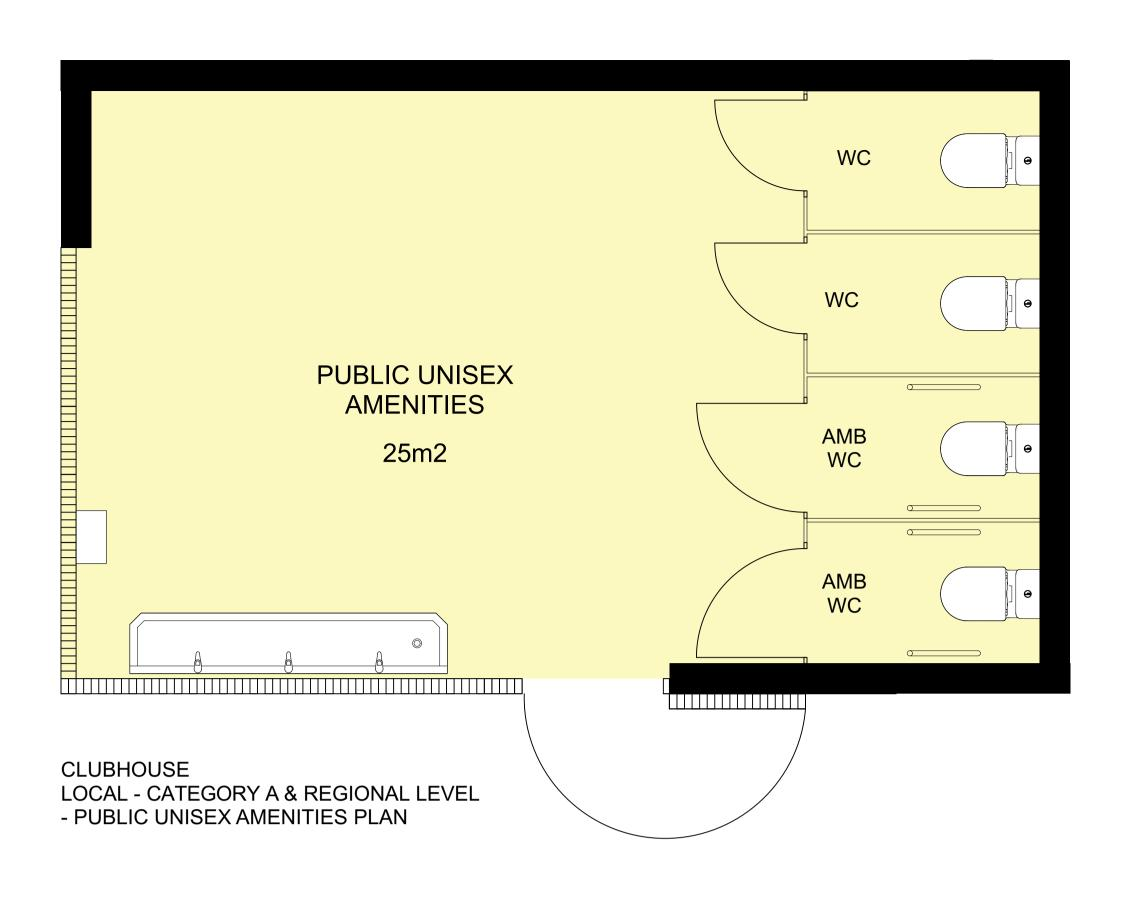
- Powder-coated steel or aluminium battened metal security gates (lockable)

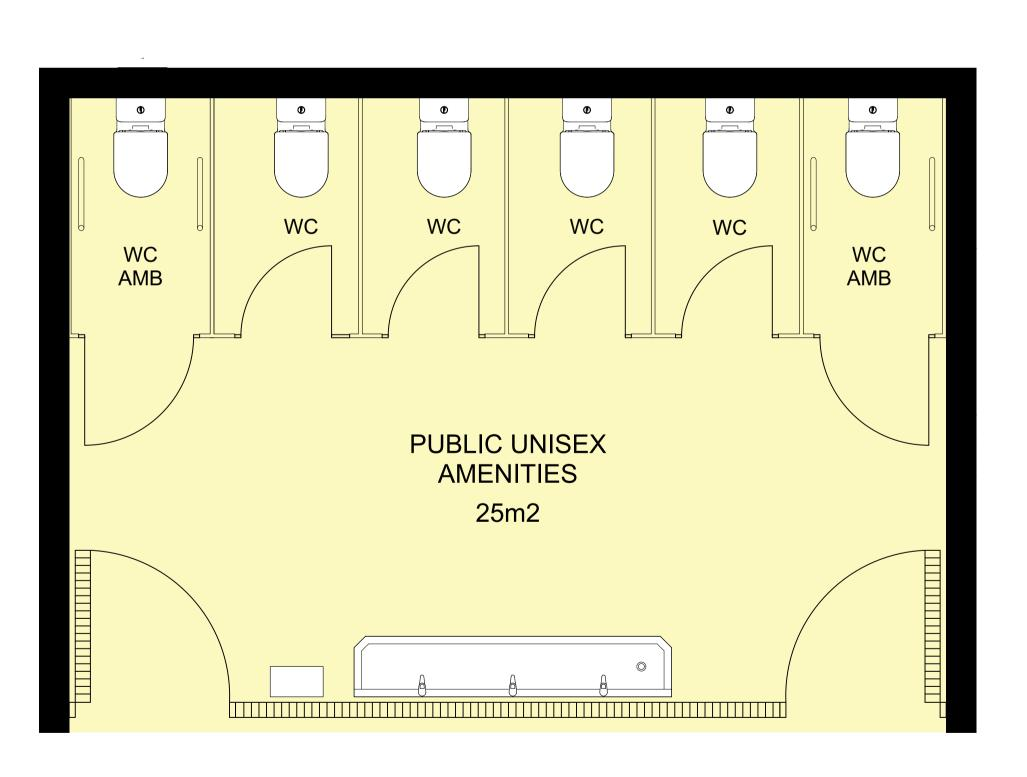
SCALE 1:200 @ A3

DRAWING No.

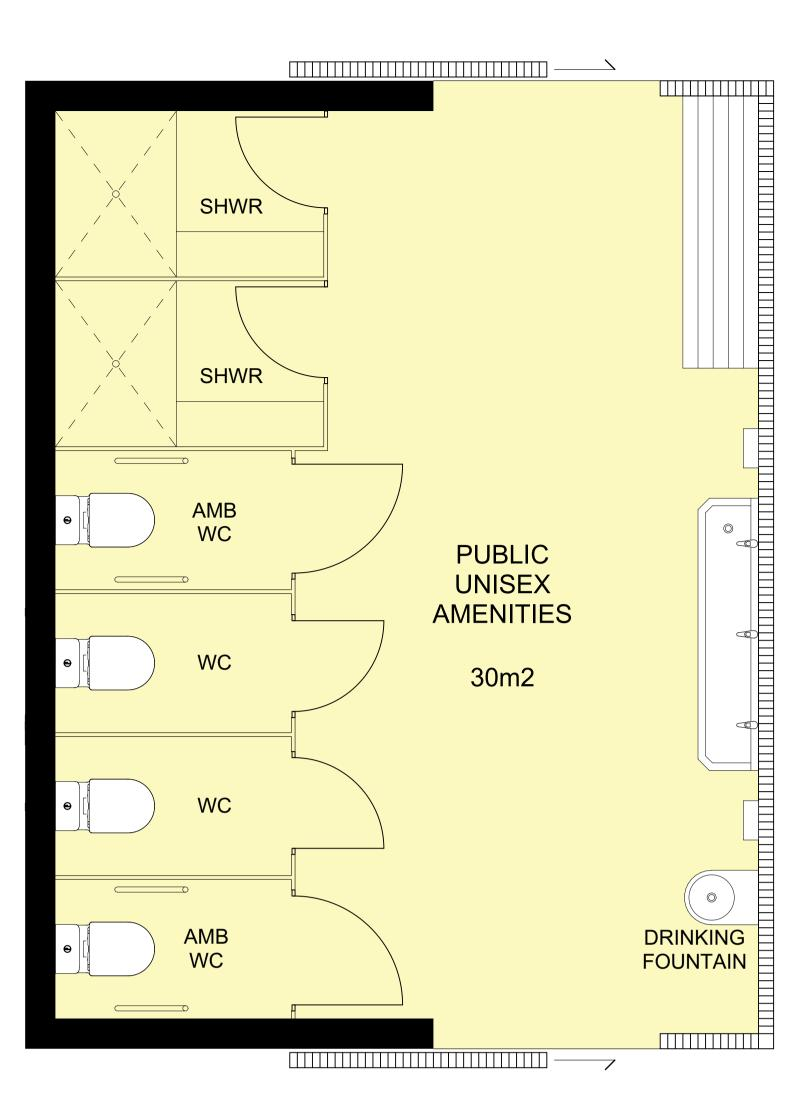
18041-A-CS110

REVISION
B

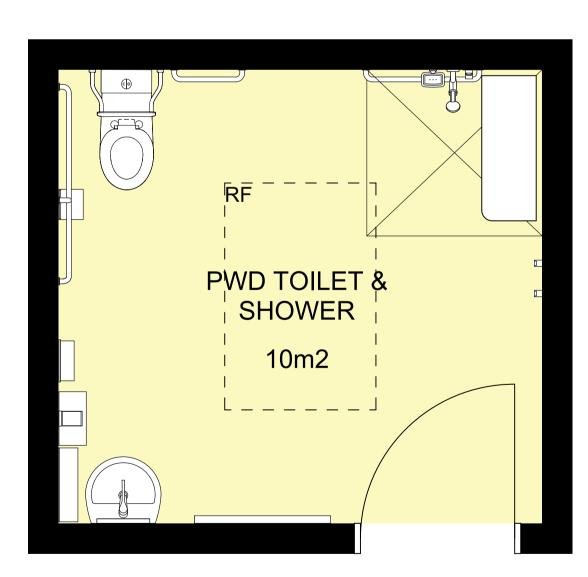




CLUBHOUSE STATE LEVEL & MULTI-USE - PUBLIC UNISEX AMENITIES PLAN



CLUBHOUSE LOCAL - CATEGORY B - PUBLIC UNISEX AMENITIES PLAN



CLUBHOUSE LOCAL - CATEGORY A & REGIONAL LEVEL / LOCAL - CATEGORY B / STATE LEVEL & MULTI-USE - PUBLIC UNISEX PWD PLAN

### REV DESCRIPTION DATE DRAFT CLIENT REVIEW 27.09.18 CLIENT REVIEW 01.11.18 CLIENT REVIEW 06.12.18

THIS DRAWING IS TO BE READ IN CONJUNCTION WITH DETAILS AND SPECIFICATIONS PREPARED BY LAT27 PTY LTD. PRIOR TO UNDERTAKING ANY CONSTRUCTION, ANY CONFLICTS THAT EXIST ON THIS DRAWING, OR ADVICE AND DIRECTION REQUIRED SHOULD BE

SOUGHT FROM LAT27 PTY LTD. 1. ALL STRUCTURAL, CIVIL, HYDRAULIC AND ELECTRICAL INFORMATION INDICATED ON THIS DRAWING IS OUTSIDE THE DEFINED SCOPE OF LAT27. ALL CONSULTANT INFORMATION SHOWN IS FOR COORDINATION PURPOSES ONLY AND REFERENCE IS TO BE MADE TO THE RELEVANT CONSULTANTS DRAWINGS AND

SPECIFICATIONS ACCORDINGLY FOR CONSTRUCTION 2. FIGURED DIMENSIONS TAKE PRECEDENCE OVER SCALED.

4. ALL NECESSARY CARE IS TO BE TAKEN BY THE CONTRACTOR TO ENSURE FIRE ANTS DO NOT ENTER THE SITE VIA EQUIPMENT, MATERIALS AND PLANT SUPPLY. IMPLEMENTATION OF A DPI APPROVED MANAGEMENT PLAN SHOULD BE ALLOWED FOR IF

5. ALL PLANT STOCK & MULCH SUPPLIED TO SITE SHOULD BE FREE FROM MYRTLE RUST AS PER QLD LEGISLATION. IF INFECTION IS SUSPECTED CONTACT BIOSECURITY QUEENSLAND ON 13 25 23 OR ONLINE AT HTTP://WWW.DAFF.QLD.GOV.AU/4790\_20842.HTM AND FOLLOW ALL DIRECTIONS AS REQUIRED.

© COPYRIGHT LAT27 PTY LTD ALL RIGHTS RESERVED. THIS DRAWING MAY NOT BE PRODUCED OR TRANSMITTED IN ANY FORM OR BY ANY MEANS IN PART OR IN WHOLE WITHOUT THE WRITTEN PERMISSION OF LAT27 PTY LTD



LOGAN CITY COUNCIL

SPORTING FACILITIES DEVELOPMENT PLAN

DRAWING TITLE **CLUBHOUSE - COMPONENT** PUBLIC UNISEX AMENITIES

PROJECT No. 18041.01 DRAWN BY I

SCALE BAR SCALE 1:25 @ A1 0m 0.5 1.0 1.5 2.0 2.5

**CLUBHOUSE** Local - Category A & Regional / Local - Category B / State / Multi-use

**Public Unisex Amenities Finishes, Fixtures & Furniture** 

- Suspended (proprietary system) painted cfc

Elements

Ceiling

Floor

Walls

Skirting

Fixtures & Furniture

Doors & Screens

**Lighting Fixtures** 

Ventilation

BCA certification requirements.

- Area shown is the minimum area required.

Details

Proprietary polycarbonate roof light over PWD toilet and shower.

- Commercial grade anti slip ceramic tile or broomed finish concrete,

- Commercial grade ceramic tiles to showers and sink splashbacks. - Proprietary commercial grade high pressure laminate partition and door

- Commercial grade stainless steel sinks, basins, shower trays and compliant (AS 1428) grab rails, mirror, soap dispensers, paper towel

- Compliant (AS 1428) stainless steel wall mounted drinking fountain.

- Stainless steel paper towel dispenser or electric hand dryer and soap

- External quality solid core, hardwood doors (painted finish) with stainless

- Powdercoated aluminium batten screens with sliding or fold-back

- Surface mounted, vandal proof, LED batten lights with diffuser cover.

- High-level, aluminium louvres in powder-coated aluminium frame to

PWD toilet and shower with mechanical extraction if required.

- Exposed or painted concrete blockwork or ceramic tile.

- Commercial grade anti slip ceramic tile if required.

- Compliant (AS 1428) chrome tapware and shower.

- Compliant (AS 1428) fold down shower seat.

- Compliant (AS 1428) fold down change table.

- Compliant (AS 1428) ceramic toilet pans.

- Proprietary aluminium slatted bench seat.

security gate (lockable) where required.

Notes:

- Number and design of WC cubicles and facilities to comply with BCA and relevant current Australian Standards,

including AS 1428 Pts 1 & 2. Note: Additional PWD WC and shower room may be required, subject to detailed

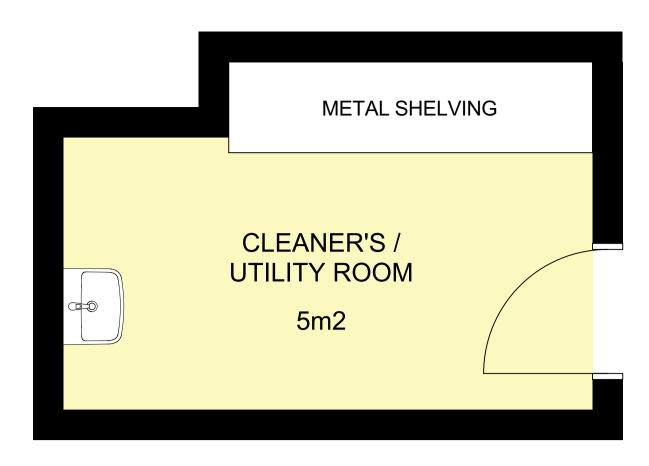
dispensers and shower seats.

steel hardware and kickplates.

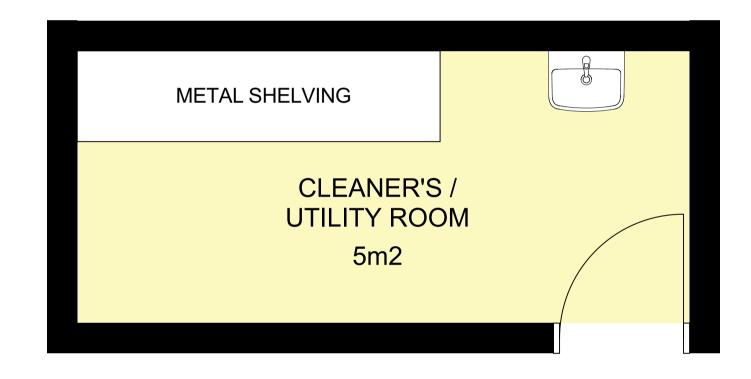
dispensers.

SCALE 1:50 @ A3 DRAWING No. REVISION 18041-A-CX201

NOT FOR CONSTRUCTION



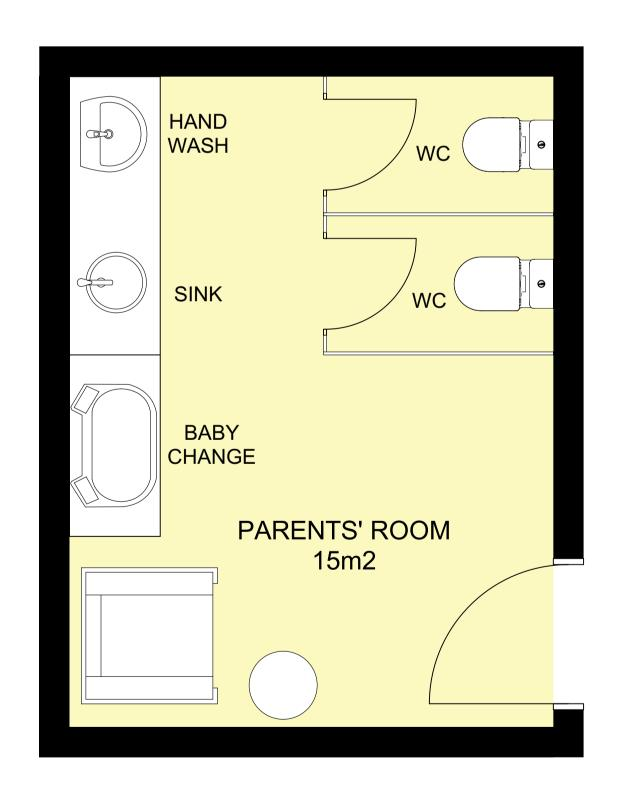
CLUBHOUSE LOCAL - CATEGORY A & REGIONAL LEVEL - CLEANER'S / UTILITY ROOM



CLUBHOUSE STATE LEVEL - CLEANER'S / UTILITY ROOM



CLUBHOUSE MULTI-USE - CLEANER'S / UTILITY ROOM



CLUBHOUSE STATE LEVEL - PARENTS' ROOM PLAN

## **CLUBHOUSE** Local - Category A / Regional / State / Multi-use Cleaners Room / Utility Finishes, Fixtures & Furniture Details Elements Ceiling - Suspended (proprietary system) painted cfc Floor - Commercial grade anti slip ceramic tile or broom finished concrete, sealed. Walls - Painted concrete blockwork - Commercial grade ceramic sink splashback Skirting - Commercial grade anti slip ceramic tile or coved vinyl skirtings Fixtures & Furniture - Built in adjustable metal shelving - Stainless steel cleaners sink. Doors - External quality solid core, hardwood doors (painted finish) with stainless steel hardware and kickplates. Lighting Fixtures - Surface mounted, vandal proof, LED batten light with diffuser cover. Notes:

- Number and design of WC cubicles and facilities to comply with BCA and relevant current Australian Standards,

including AS 1428 Pts 1 & 2.

- Area shown is the minimum area required.

CLUBHOUSE State Level Parents' Room Finishes, Fixtures & Furniture **Details** Elements Ceiling - Suspended (proprietary system) painted plasterboard. Floor - Commercial grade vinyl sheet. Walls - Painted plasterboard on metal studs/channels. - Commercial grade ceramic tile splashback. - Commercial grade coved vinyl skirtings Skirting Fixtures & Furniture - Built-in high-pressure laminate, cupboards and benchtop, lockable. - Baby change table recessed into bench, sink, adult and child sized ceramic WC's and stainless handwash basin. - High quality armchair. Lighting Fixtures - Recessed, circular LED downlights. Notes: - Area shown is the minimum area required.

REV	DESCRIPTION	DATE
Α	DRAFT CLIENT REVIEW	27.09.18
В	CLIENT REVIEW	01.11.18
С	CLIENT REVIEW	06.12.18

THIS DRAWING IS TO BE READ IN CONJUNCTION WITH DETAILS AND SPECIFICATIONS PREPARED BY LAT27 PTY LTD. PRIOR TO UNDERTAKING ANY CONSTRUCTION, ANY CONFLICTS THAT EXIST ON THIS DRAWING, OR ADVICE AND DIRECTION REQUIRED SHOULD BE SOUGHT FROM LAT27 PTY LTD.

1. ALL STRUCTURAL, CIVIL, HYDRAULIC AND ELECTRICAL INFORMATION INDICATED ON THIS DRAWING IS OUTSIDE THE DEFINED SCOPE OF LAT27. ALL CONSULTANT INFORMATION SHOWN IS FOR COORDINATION PURPOSES ONLY AND REFERENCE IS TO BE MADE TO THE RELEVANT CONSULTANTS DRAWINGS AND SPECIFICATIONS ACCORDINGLY FOR CONSTRUCTION.

2. FIGURED DIMENSIONS TAKE PRECEDENCE OVER SCALED.
3. CHECK ALL DIMENSIONS ON SITE PRIOR TO COMMENCEMENT OF

4. ALL NECESSARY CARE IS TO BE TAKEN BY THE CONTRACTOR TO ENSURE FIRE ANTS DO NOT ENTER THE SITE VIA EQUIPMENT, MATERIALS AND PLANT SUPPLY. IMPLEMENTATION OF A DPI APPROVED MANAGEMENT PLAN SHOULD BE ALLOWED FOR IF REQUIRED.

5. ALL PLANT STOCK & MULCH SUPPLIED TO SITE SHOULD BE FREE FROM MYRTLE RUST AS PER QLD LEGISLATION. IF INFECTION IS SUSPECTED CONTACT BIOSECURITY QUEENSLAND ON 13 25 23 OR ONLINE AT HTTP://WWW.DAFF.QLD.GOV.AU/4790\_20842.HTM AND FOLLOW ALL DIRECTIONS AS REQUIRED.

© COPYRIGHT LAT27 PTY LTD ALL RIGHTS RESERVED. THIS DRAWING MAY

NOT BE PRODUCED OR TRANSMITTED IN ANY FORM OR BY ANY MEANS IN

PART OR IN WHOLE WITHOUT THE WRITTEN PERMISSION OF LAT27 PTY LTD

07 3236 1086 Level 5, 300 Ann Street Brisbane, Qld 4000 www.lat27.com.au

NOT FOR CONSTRUCTION

LOGAN CITY COUNCIL

SPORTING FACILITIES
DEVELOPMENT PLAN

**AND PARENTS' ROOM** 

DRAWING TITLE

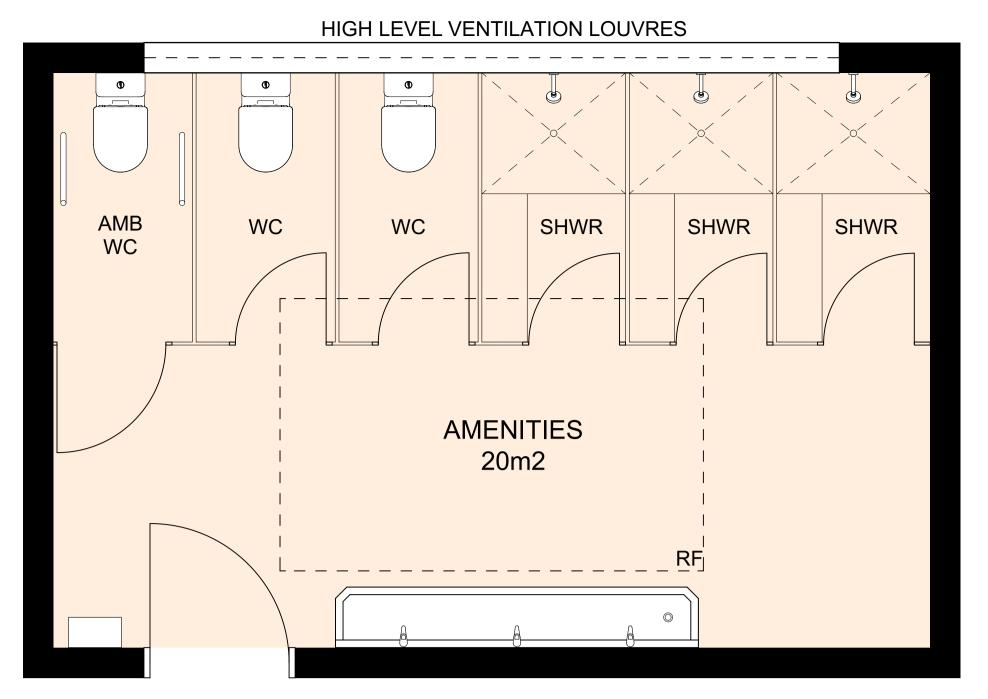
CLUBHOUSE - COMPONENT

CLEANER'S / UTILITY ROOM

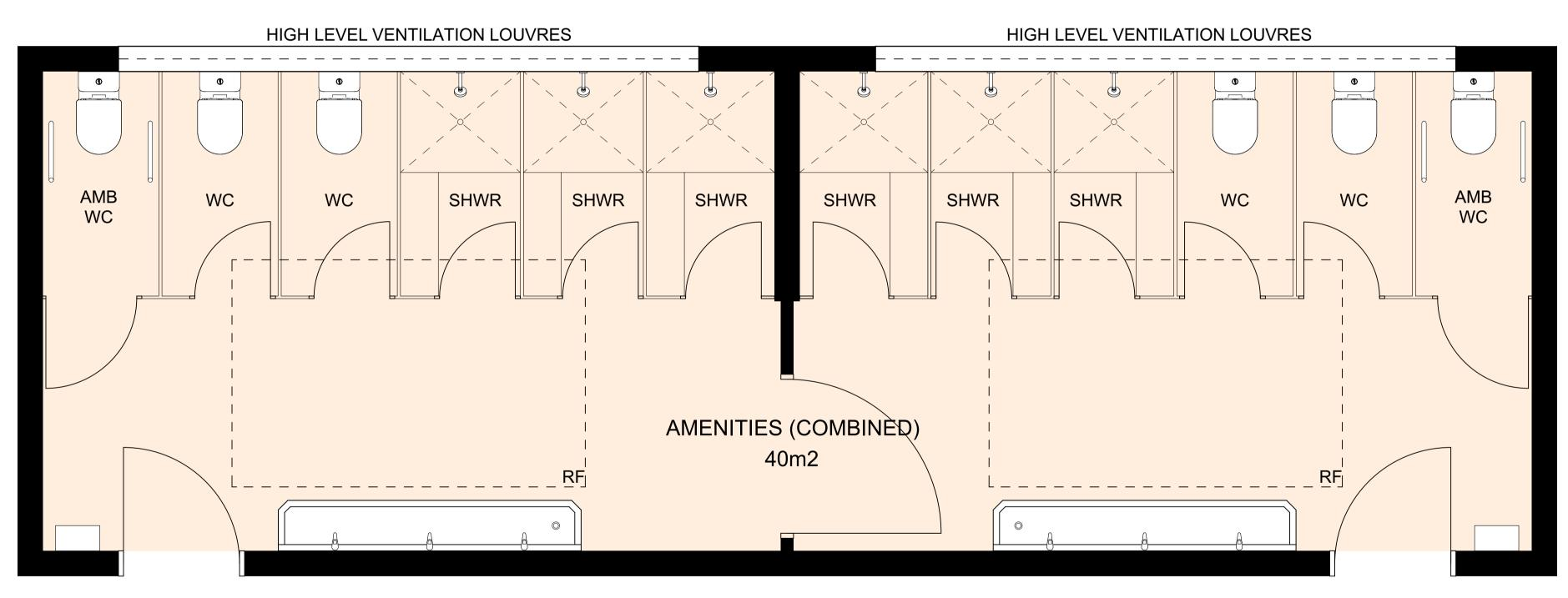
PROJECT No. 18041.01 DRAWN BY LJ

SCALE 1:25 PA1

18041-A-CX202



CLUBHOUSE LOCAL - CATEGORY A & REGIONAL / LOCAL - CATEGORY B / STATE LEVEL & MULTI-USE - PLAYER AMENITIES (1 MODULE)



CLUBHOUSE LOCAL - CATEGORY A & REGIONAL / LOCAL - CATEGORY B / STATE LEVEL & MULTI-USE -PLAYER AMENITIES (2 MODULES WITH INTER-CONNECTING DOOR)

REV	DESCRIPTION	DATE
Α	DRAFT CLIENT REVIEW	27.09.18
В	CLIENT REVIEW	01.11.18
С	CLIENT REVIEW	06.12.18

THIS DRAWING IS TO BE READ IN CONJUNCTION WITH DETAILS AND SPECIFICATIONS PREPARED BY LAT27 PTY LTD. PRIOR TO UNDERTAKING ANY CONSTRUCTION, ANY CONFLICTS THAT EXIST ON THIS DRAWING, OR ADVICE AND DIRECTION REQUIRED SHOULD BE

SOUGHT FROM LAT27 PTY LTD. 1. ALL STRUCTURAL, CIVIL, HYDRAULIC AND ELECTRICAL INFORMATION INDICATED ON THIS DRAWING IS OUTSIDE THE DEFINED SCOPE OF LAT27. ALL CONSULTANT INFORMATION SHOWN IS FOR COORDINATION PURPOSES ONLY AND REFERENCE IS TO BE MADE TO THE RELEVANT CONSULTANTS DRAWINGS AND

SPECIFICATIONS ACCORDINGLY FOR CONSTRUCTION. 2. FIGURED DIMENSIONS TAKE PRECEDENCE OVER SCALED.

3. CHECK ALL DIMENSIONS ON SITE PRIOR TO COMMENCEMENT OF

4. ALL NECESSARY CARE IS TO BE TAKEN BY THE CONTRACTOR TO ENSURE FIRE ANTS DO NOT ENTER THE SITE VIA EQUIPMENT, MATERIALS AND PLANT SUPPLY. IMPLEMENTATION OF A DPI APPROVED MANAGEMENT PLAN SHOULD BE ALLOWED FOR IF

5. ALL PLANT STOCK & MULCH SUPPLIED TO SITE SHOULD BE FREE FROM MYRTLE RUST AS PER QLD LEGISLATION. IF INFECTION IS SUSPECTED CONTACT BIOSECURITY QUEENSLAND ON 13 25 23 OR ONLINE AT HTTP://WWW.DAFF.QLD.GOV.AU/4790\_20842.HTM AND FOLLOW ALL DIRECTIONS AS REQUIRED.

© COPYRIGHT LAT27 PTY LTD ALL RIGHTS RESERVED. THIS DRAWING MAY

NOT BE PRODUCED OR TRANSMITTED IN ANY FORM OR BY ANY MEANS IN

PART OR IN WHOLE WITHOUT THE WRITTEN PERMISSION OF LAT27 PTY LTD

07 3236 1086 Level 5, 300 Ann Street

NOT FOR CONSTRUCTION

LOGAN CITY COUNCIL

PROJECT TITLE SPORTING FACILITIES **DEVELOPMENT PLAN** 

**CLUBHOUSE - COMPONENT** 

PROJECT No.	18041.01	DRAWN BY LJ
SCALE	1:25	VERIFIER JI
SCALEBAD		

SCALE BAR 0m 0.5 1.0 1.5 2.0 2.5

**CLUBHOUSE** Local - Category A & Regional / Local - Category B / State & Multi-Use

Player Amenities Finishes, Fixtures & Furniture

- Suspended (proprietary system) painted cfc

- Proprietary polycarbonate roof lights.

Details

- Commercial grade anti slip ceramic tile or broomed finish concrete,

- Commercial grade ceramic tiles to showers and sink splashbacks - Proprietary commercial grade high pressure laminate partition and door

- Commercial grade stainless steel basins, (to include integrated basins)

- Proprietary commercial grade high-pressure laminate partition door and

- External quality solid core, hardwood doors (painted finish) with stainless steel hardware and kickplates. Aluminium ventilation grilles to be provided

- Single swing divider door between combined amenities (1200 clear).

- Surface mounted, vandal proof, LED batten lights with diffuser cover.

- High-level, aluminium louvres in powder-coated aluminium frame above

- Stainless steel mirrors, soap dispensers, paper towel dispensers.

- Large, single swinging door to central, dividing partition.

WC's and showers assisting with natural ventilation.

- Exposed or painted concrete blockwork or ceramic tile.

- Commercial grade anti slip ceramic tile if required.

shower trays and compliant (AS 1428) grab rails.

- Compliant (AS 1428) ceramic toilet pans.

Door to be lockable with dropbolts.

- Mechanical ventilation if required.

Notes:

- Number and design of WC cubicles and facilities to comply with BCA and relevant current Australian Standards,

shower seat system.

- Chrome tapware

Elements

Ceiling

Floor

Walls

Skirting

Fixtures & Furniture

Doors

Lighting Fixtures

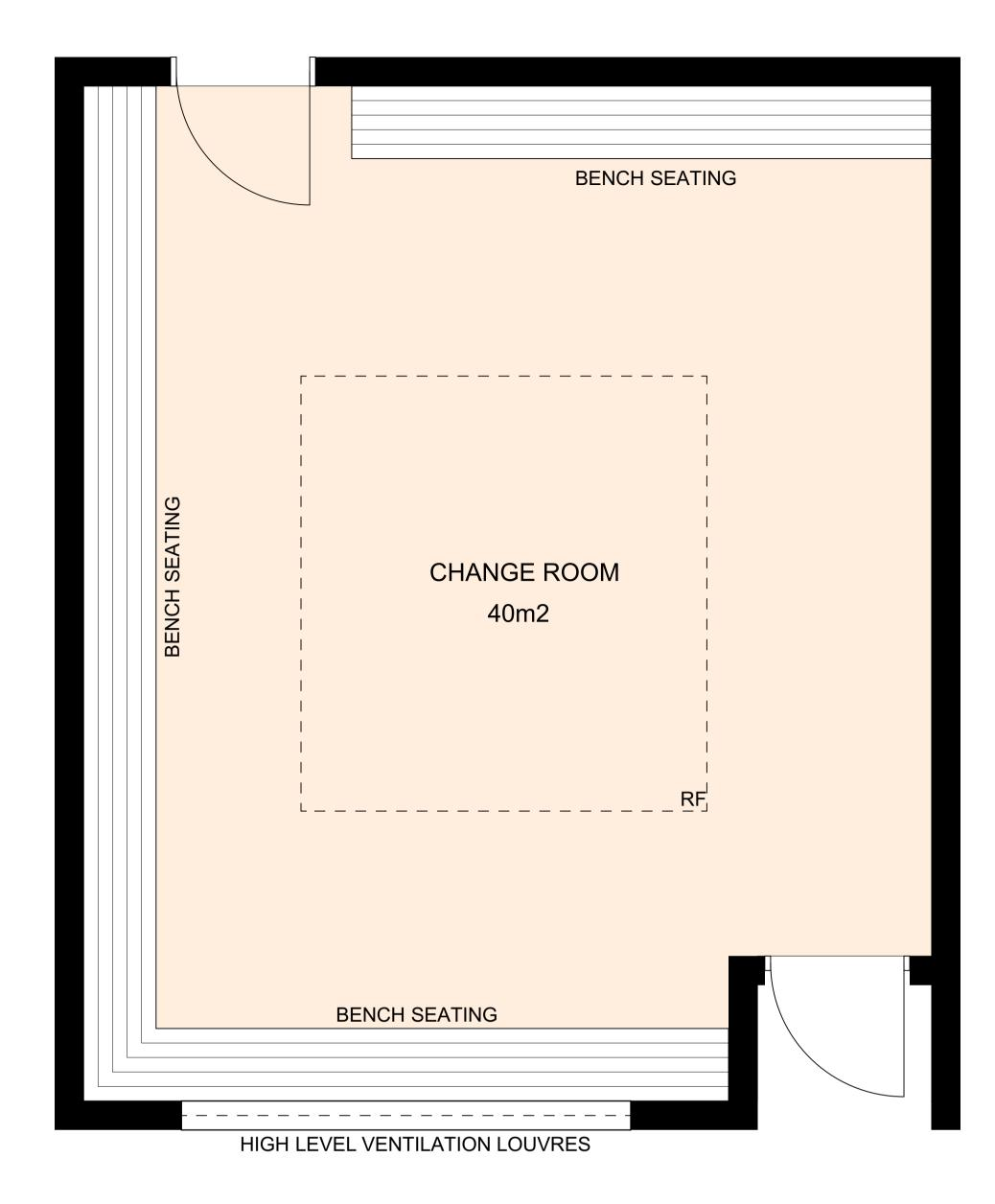
Ventilation

- Area shown is the minimum area required.

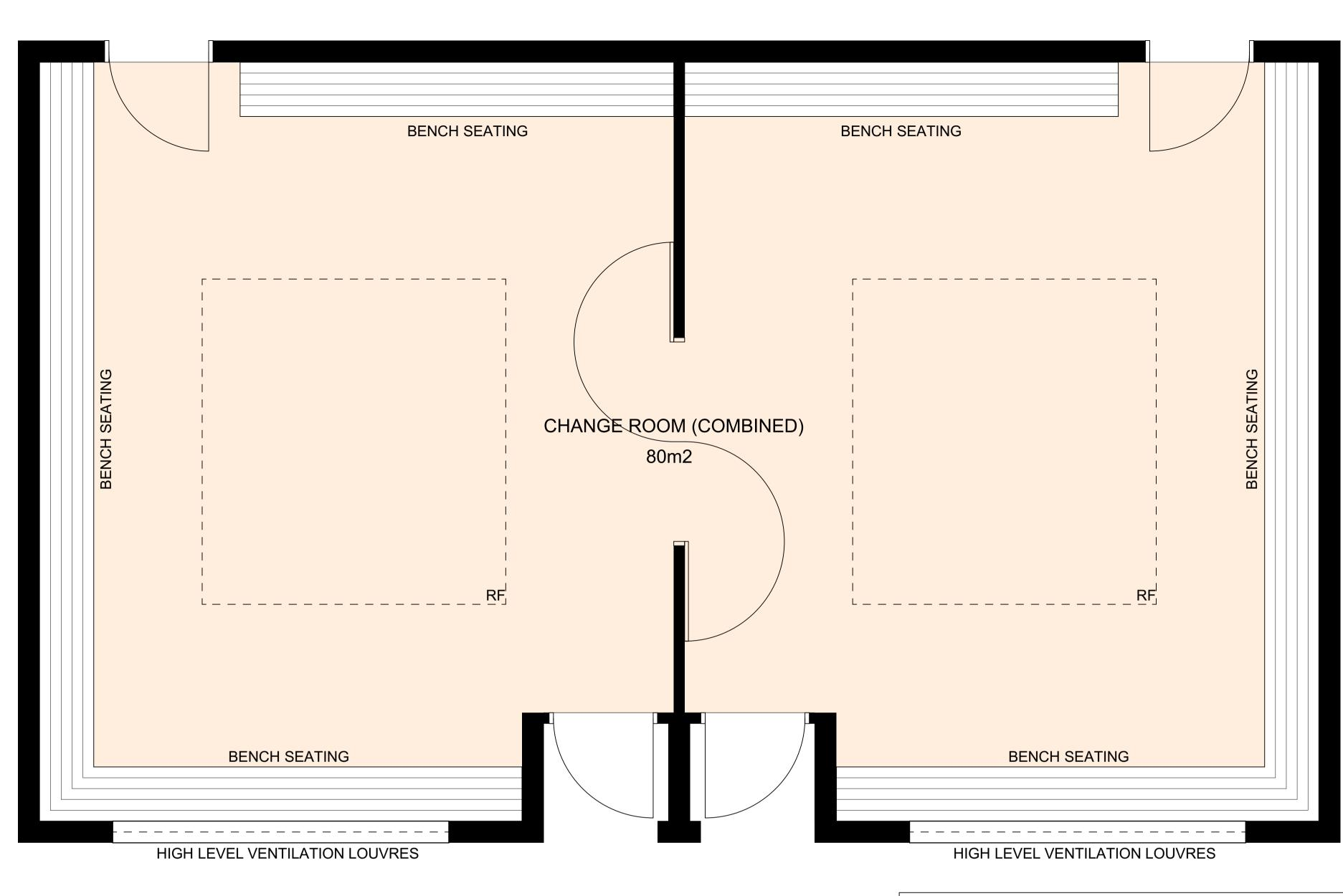
including AS 1428 Pts 1 & 2.

SCALE 1:50 @ A3 DRAWING No. REVISION 18041-A-CX203

DRAWING TITLE PLAYER AMENITIES



CLUBHOUSE LOCAL - CATEGORY A & REGIONAL / LOCAL - CATEGORY B / STATE LEVEL & MULTI-USE - PLAYER CHANGING ROOMS PLAN (1 MODULE)



CLUBHOUSE LOCAL - CATEGORY A & REGIONAL / LOCAL - CATEGORY B / STATE LEVEL & MULTI-USE -PLAYER CHANGING ROOMS PLAN (2 MODULES WITH INTER-CONNECTING DOORS)

## **CLUBHOUSE** Local - Category A & Regional / Local - Category B / State & Multi-Use Player Change Room Finishes, Fixtures & Furniture Details Elements Ceiling - Suspended (proprietary system) painted cfc - Proprietary polycarbonate roof lights. Floor - Commercial grade anti slip ceramic tile or broomed finish concrete, Walls - Exposed or painted concrete blockwork or ceramic tile. Skirting - Commercial grade anti slip ceramic tile if required. Fixtures & Furniture - Proprietary commercial grade aluminium change room bench seating. Doors - External quality solid core, hardwood doors (painted finish) with stainless steel hardware and kickplates. Aluminium ventilation grilles to be provided - Paired foldback divider doors between change rooms to provide 2400mm clear opening. Doors to be lockable with dropbolts. Lighting Fixtures - Surface mounted, vandal proof, LED batten lights with diffuser cover. Ventilation - High-level, aluminium louvres in powder-coated aluminium frame to front of change rooms assisting with natural ventilation. - Mechanical ventilation if required. Notes: - Area shown is the minimum area required.

REV	DESCRIPTION	DATE
Α	DRAFT CLIENT REVIEW	27.09.18
В	CLIENT REVIEW	01.11.18
С	CLIENT REVIEW	06.12.18

THIS DRAWING IS TO BE READ IN CONJUNCTION WITH DETAILS AND SPECIFICATIONS PREPARED BY LAT27 PTY LTD. PRIOR TO UNDERTAKING ANY CONSTRUCTION, ANY CONFLICTS THAT EXIST ON THIS DRAWING, OR ADVICE AND DIRECTION REQUIRED SHOULD BE

SOUGHT FROM LAT27 PTY LTD.

1. ALL STRUCTURAL, CIVIL, HYDRAULIC AND ELECTRICAL INFORMATION INDICATED ON THIS DRAWING IS OUTSIDE THE DEFINED SCOPE OF LAT27. ALL CONSULTANT INFORMATION SHOWN IS FOR COORDINATION PURPOSES ONLY AND REFERENCE IS TO BE MADE TO THE RELEVANT CONSULTANTS DRAWINGS AND

SPECIFICATIONS ACCORDINGLY FOR CONSTRUCTION.

2. FIGURED DIMENSIONS TAKE PRECEDENCE OVER SCALED.

2. FIGURED DIMENSIONS TAKE PRECEDENCE OVER SCALED.3. CHECK ALL DIMENSIONS ON SITE PRIOR TO COMMENCEMENT OF

4. ALL NECESSARY CARE IS TO BE TAKEN BY THE CONTRACTOR TO ENSURE FIRE ANTS DO NOT ENTER THE SITE VIA EQUIPMENT, MATERIALS AND PLANT SUPPLY. IMPLEMENTATION OF A DPI APPROVED MANAGEMENT PLAN SHOULD BE ALLOWED FOR IF REQUIRED.

5. ALL PLANT STOCK & MULCH SUPPLIED TO SITE SHOULD BE FREE FROM MYRTLE RUST AS PER QLD LEGISLATION. IF INFECTION IS SUSPECTED CONTACT BIOSECURITY QUEENSLAND ON 13 25 23 OR ONLINE AT HTTP://WWW.DAFF.QLD.GOV.AU/4790\_20842.HTM AND FOLLOW ALL DIRECTIONS AS REQUIRED.

© COPYRIGHT LAT27 PTY LTD ALL RIGHTS RESERVED. THIS DRAWING MAY NOT BE PRODUCED OR TRANSMITTED IN ANY FORM OR BY ANY MEANS IN PART OR IN WHOLE WITHOUT THE WRITTEN PERMISSION OF LAT27 PTY LTD





LOGAN CITY COUNCIL

SPORTING FACILITIES DEVELOPMENT PLAN

DRAWING TITLE

CLUBHOUSE - COMPONENT

PLAYER CHANGE ROOMS

PROJECT No.	18041.01	DRAWN BY LJ
SCALE	1:25	VERIFIER JI
SCALEBAD		

SCALE BAR SCALE 1:25 @ A1 0m 0.5 1.0 1.5 2.0 2.5

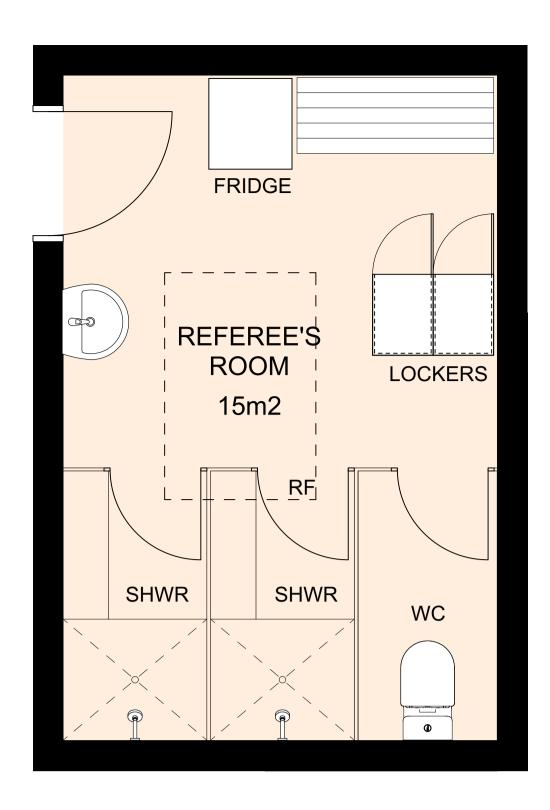
SCALE 1:50 @ A3

DRAWING No.

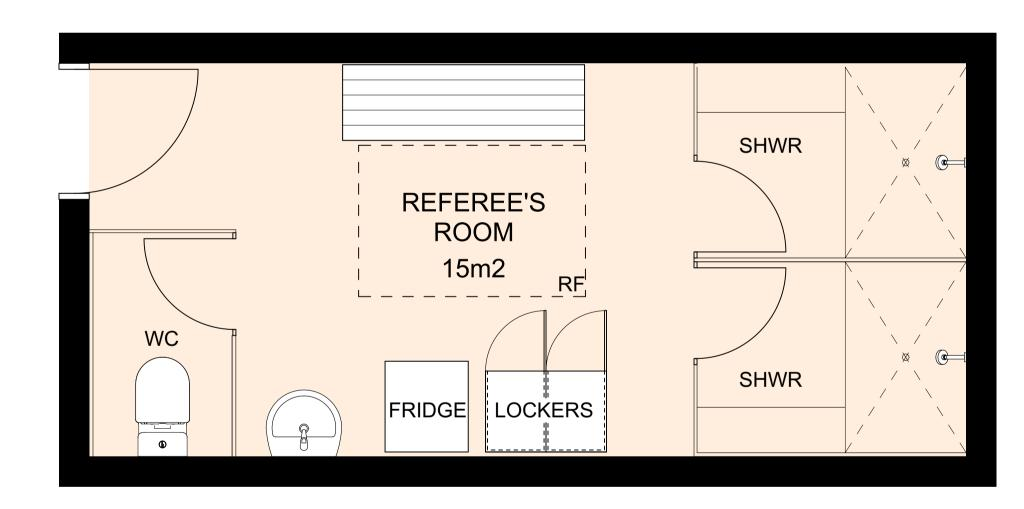
18041-A-CX204

C

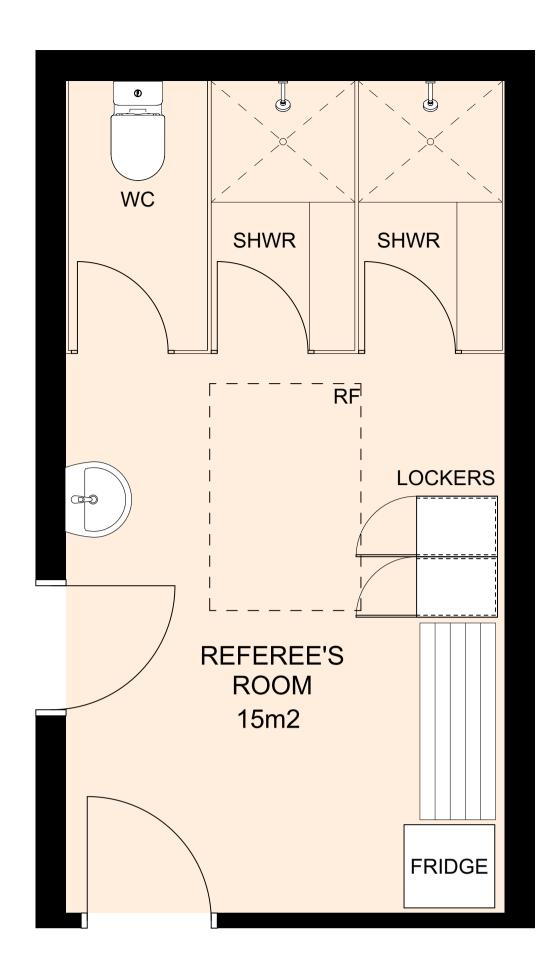
REVISION
C



CLUBHOUSE LOCAL - CATEGORY A & REGIONAL LEVEL - REFEREE'S ROOM PLAN



CLUBHOUSE STATE LEVEL - REFEREE'S ROOM PLAN



CLUBHOUSE MULTI-USE - REFEREE'S ROOM PLAN

REV	DESCRIPTION	DATE
Α	DRAFT CLIENT REVIEW	27.09.18
В	CLIENT REVIEW	01.11.18
С	CLIENT REVIEW	06.12.18

THIS DRAWING IS TO BE READ IN CONJUNCTION WITH DETAILS AND SPECIFICATIONS PREPARED BY LAT27 PTY LTD. PRIOR TO UNDERTAKING ANY CONSTRUCTION, ANY CONFLICTS THAT EXIST ON THIS DRAWING, OR ADVICE AND DIRECTION REQUIRED SHOULD BE

SOUGHT FROM LAT27 PTY LTD. 1. ALL STRUCTURAL, CIVIL, HYDRAULIC AND ELECTRICAL INFORMATION INDICATED ON THIS DRAWING IS OUTSIDE THE DEFINED SCOPE OF LAT27. ALL CONSULTANT INFORMATION SHOWN IS FOR COORDINATION PURPOSES ONLY AND REFERENCE IS TO BE MADE TO THE RELEVANT CONSULTANTS DRAWINGS AND

SPECIFICATIONS ACCORDINGLY FOR CONSTRUCTION. 2. FIGURED DIMENSIONS TAKE PRECEDENCE OVER SCALED.

3. CHECK ALL DIMENSIONS ON SITE PRIOR TO COMMENCEMENT OF

4. ALL NECESSARY CARE IS TO BE TAKEN BY THE CONTRACTOR TO ENSURE FIRE ANTS DO NOT ENTER THE SITE VIA EQUIPMENT, MATERIALS AND PLANT SUPPLY. IMPLEMENTATION OF A DPI APPROVED MANAGEMENT PLAN SHOULD BE ALLOWED FOR IF

5. ALL PLANT STOCK & MULCH SUPPLIED TO SITE SHOULD BE FREE FROM MYRTLE RUST AS PER QLD LEGISLATION. IF INFECTION IS SUSPECTED CONTACT BIOSECURITY QUEENSLAND ON 13 25 23 OR ONLINE AT HTTP://WWW.DAFF.QLD.GOV.AU/4790\_20842.HTM AND FOLLOW ALL DIRECTIONS AS REQUIRED.

© COPYRIGHT LAT27 PTY LTD ALL RIGHTS RESERVED. THIS DRAWING MAY NOT BE PRODUCED OR TRANSMITTED IN ANY FORM OR BY ANY MEANS IN PART OR IN WHOLE WITHOUT THE WRITTEN PERMISSION OF LAT27 PTY LTD

# NOT FOR CONSTRUCTION



LOGAN CITY COUNCIL

SPORTING FACILITIES **DEVELOPMENT PLAN** 

**DRAWING TITLE** 

PROJECT No.	18041.01	DRAWN BY	LJ
SCALE	1:25	VERIFIER	JI
SCALE BAR SCALE 1:25		0.5	

**CLUBHOUSE** Local - Category A & Regional / State Level & Multi-Use

Referee's Room Finishes, Fixtures & Furniture

- Suspended (proprietary system) painted cfc

- Proproetary polycarbonate roof light.

- Recessed, circular LED downlights.

Notes:

shower seat system. - Ceramic toilet pan - Chrome tapware

Elements

Ceiling

Floor

Walls

Skirting

Fixtures & Furniture

Doors

Lighting Fixtures

Ventilation

- Area shown is the minimum area required.

Details

- Commercial grade anti slip ceramic tile or broomed finish concrete,

- Commercial grade ceramic tiles to showers and sink splashback.

- Proprietary commercial grade high pressure laminate partition and door

- Proprietary commercial grade high-pressure laminate partition door and

- Stainless steel mirrors, soap dispensers, paper towel dispensers.

- Exterior quality hardwood, solid core doors (painted) with commercial grade stainless steel hardware and kickplates.

- High-level, aluminium louvres in powder-coated aluminium frame to assist

with natural ventilation to external walls. Mechanical ventilation if required.

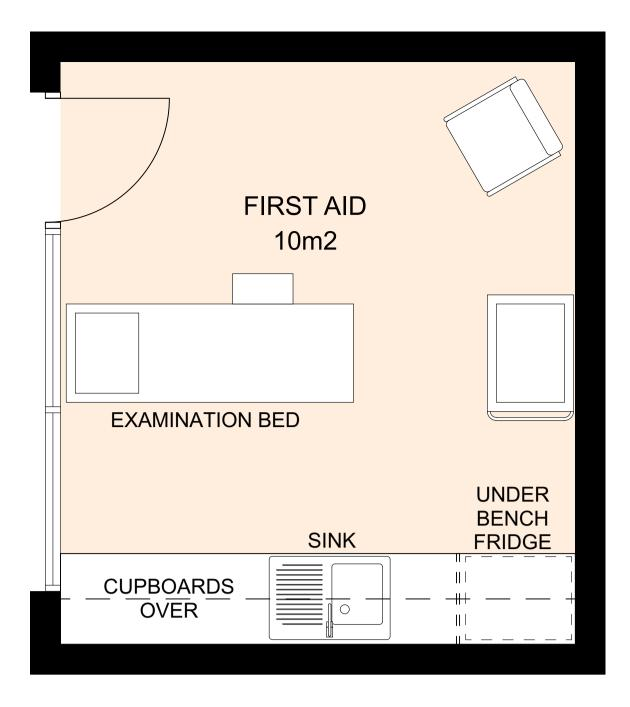
- Proprietary commercial grade change room bench seating. - Proprietary commercial grade high-pressure laminate lockers.

- Exposed or painted concrete blockwork or ceramic tile.

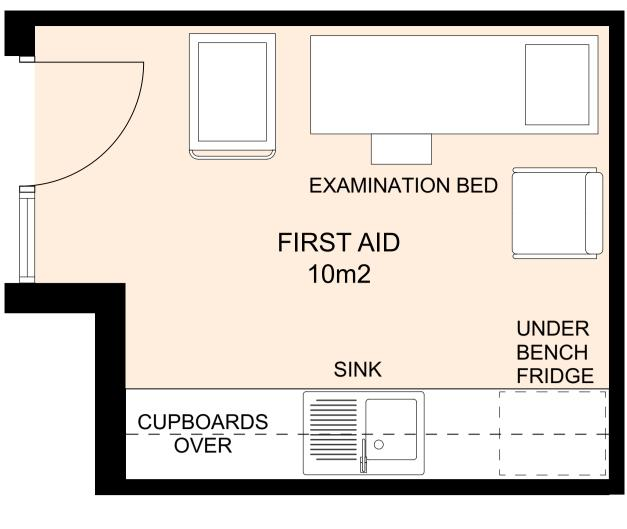
- Commercial grade anti slip ceramic tile if required.

SCALE 1:50 @ A3 DRAWING No. REVISION 18041-A-CX205

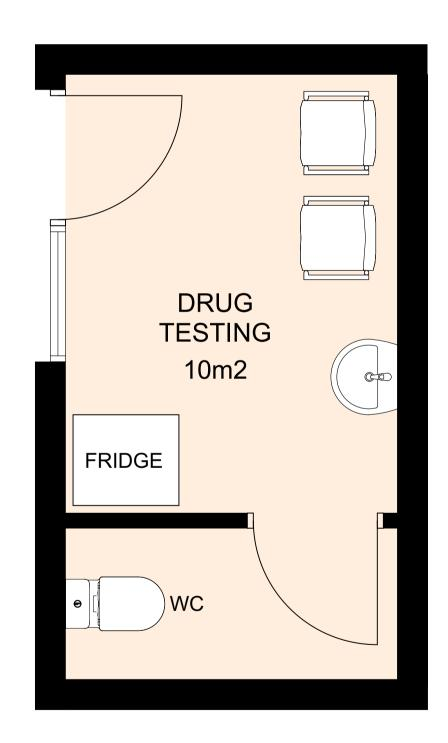
**CLUBHOUSE - COMPONENT** REFEREE'S ROOMS



CLUBHOUSE LOCAL - CATEGORY A & REGIONAL / STATE LEVEL -FIRST AID ROOM PLAN



CLUBHOUSE MULTI-USE - FIRST AID ROOM PLAN



CLUBHOUSE STATE LEVEL - DRUG TESTING ROOM PLAN

REV	DESCRIPTION	DATE
A	DRAFT CLIENT REVIEW	27.09.18
В	CLIENT REVIEW	01.11.18
С	CLIENT REVIEW	06.12.18
	OLILIVI KLVILVV	00.12.10

THIS DRAWING IS TO BE READ IN CONJUNCTION WITH DETAILS AND SPECIFICATIONS PREPARED BY LAT27 PTY LTD. PRIOR TO UNDERTAKING ANY CONSTRUCTION, ANY CONFLICTS THAT EXIST ON THIS DRAWING, OR ADVICE AND DIRECTION REQUIRED SHOULD BE

SOUGHT FROM LAT27 PTY LTD. 1. ALL STRUCTURAL, CIVIL, HYDRAULIC AND ELECTRICAL INFORMATION INDICATED ON THIS DRAWING IS OUTSIDE THE DEFINED SCOPE OF LAT27, ALL CONSULTANT INFORMATION SHOWN IS FOR COORDINATION PURPOSES ONLY AND REFERENCE IS TO BE MADE TO THE RELEVANT CONSULTANTS DRAWINGS AND

SPECIFICATIONS ACCORDINGLY FOR CONSTRUCTION. 2. FIGURED DIMENSIONS TAKE PRECEDENCE OVER SCALED.

3. CHECK ALL DIMENSIONS ON SITE PRIOR TO COMMENCEMENT OF

4. ALL NECESSARY CARE IS TO BE TAKEN BY THE CONTRACTOR TO ENSURE FIRE ANTS DO NOT ENTER THE SITE VIA EQUIPMENT, MATERIALS AND PLANT SUPPLY. IMPLEMENTATION OF A DPI APPROVED MANAGEMENT PLAN SHOULD BE ALLOWED FOR IF

5. ALL PLANT STOCK & MULCH SUPPLIED TO SITE SHOULD BE FREE FROM MYRTLE RUST AS PER QLD LEGISLATION. IF INFECTION IS SUSPECTED CONTACT BIOSECURITY QUEENSLAND ON 13 25 23 OR ONLINE AT HTTP://WWW.DAFF.QLD.GOV.AU/4790\_20842.HTM AND FOLLOW ALL DIRECTIONS AS REQUIRED.

© COPYRIGHT LAT27 PTY LTD ALL RIGHTS RESERVED. THIS DRAWING MAY NOT BE PRODUCED OR TRANSMITTED IN ANY FORM OR BY ANY MEANS IN PART OR IN WHOLE WITHOUT THE WRITTEN PERMISSION OF LAT27 PTY LTD

# NOT FOR CONSTRUCTION



LOGAN CITY COUNCIL

SPORTING FACILITIES **DEVELOPMENT PLAN** 

**TESTING ROOM** 

DRAWING TITLE **CLUBHOUSE - COMPONENT** FIRST AID ROOM & DRUG

PROJECT No.	18041.01	DRAWN BY	LJ
SCALE	1:25	VERIFIER	JI
CCALE DAD			

SCALE BAR

	SCAI 0m	LE 1:29 0.5		1 1.5	2.0	2.5		
	SCAI	LE 1:50	0 @ A	3				
DRAWING No. 18041-A-CX206					REVISI C	ON		

**Drug Testing Room Finishes, Fixtures & Furniture Details** Elements Ceiling - Suspended (proprietary system) painted plasterboard. Floor - Commercial grade vinyl sheet. Walls - Painted plasterboard on metal studs/channels. Skirting - Commercial grade coved vinyl skirtings. Fixtures & Furniture - Private WC with ceramic toilet pan. - Ceramic hand wash basin with chrome tapware. Loose seating. Lighting Fixtures - Recessed, circular LED downlights. Ventilation - Openable glazed security louvres. Notes: - Area shown is the minimum area required.

CLUBHOUSE State Level

**CLUBHOUSE** Local - Category A & Regional, State Level & Multi-Use

First Aid Room Finishes, Fixtures & Furniture

- Commercial grade vinyl sheet

lockable.

- Fit-out of medical cupboards and fixtures to meet specific club requirements.

- Examination bed.

- Loose seating

- Ceramic tile splashback to benchtop.

- Commercial grade coved vinyl skirtings.

Details

- Built-in high-pressure laminate, medical-grade cupboards and benchtop,

- Exterior quality hardwood, solid core doors (painted) with commercial

- Commercial grade powder-coated aluminium windows (lockable) with

- Suspended (proprietary system) painted plasterboard.

- Fridge and inset stainless steel sink and chrome tapware.

- Painted plasterboard on metal studs/channels.

grade stainless steel hardware and kickplates.

toughened safety glass (energy efficient)

- Recessed, circular LED downlights.

- Openable glazed security louvres

Notes:

Elements

Ceiling

Floor

Walls

Skirting

Fixtures & Furniture

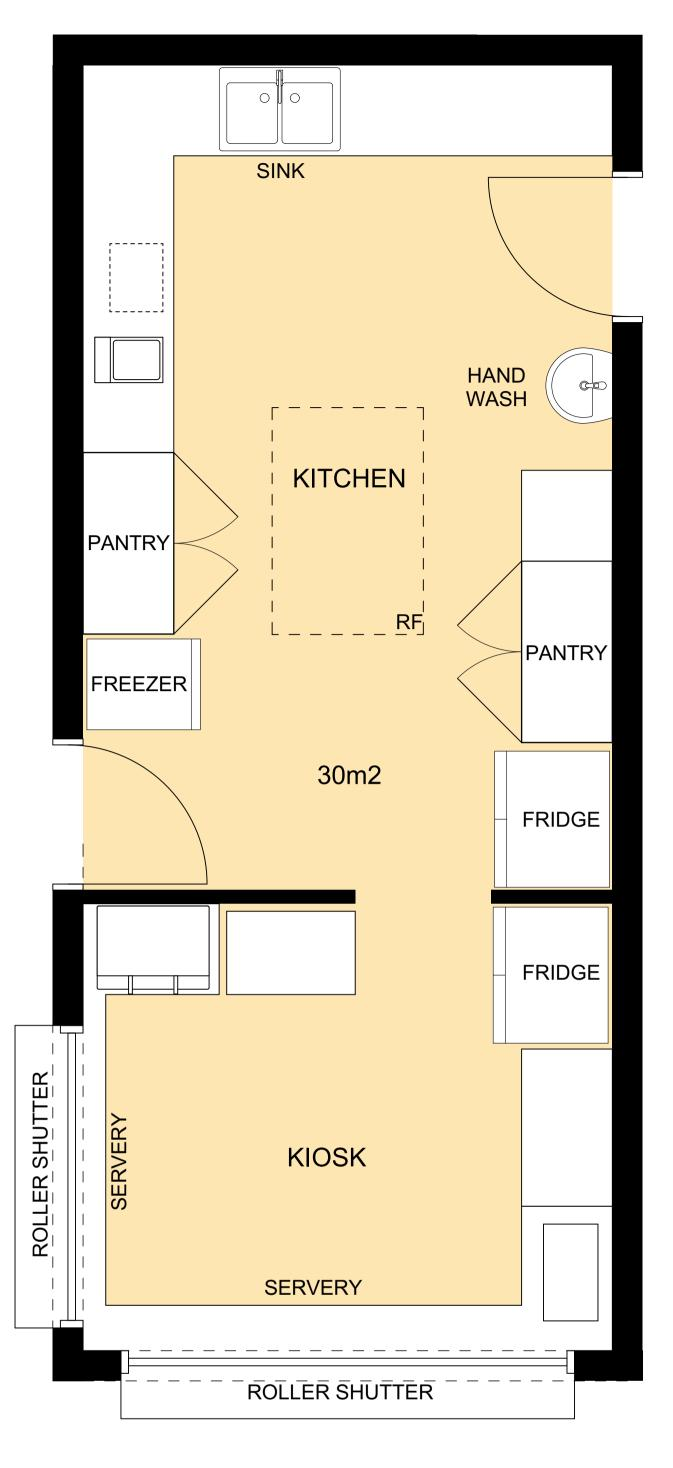
Doors

Windows

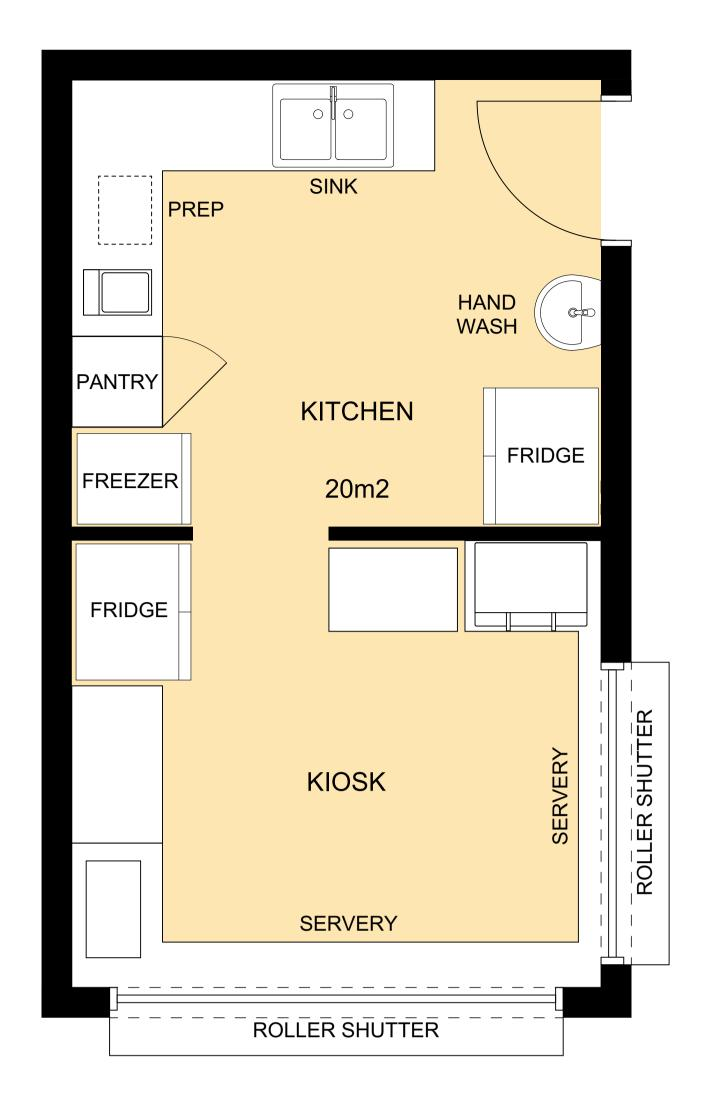
Lighting Fixtures

Ventilation

- Area shown is the minimum area required.



CLUBHOUSE LOCAL - CATEGORY A & REGIONAL - KITCHEN / KIOSK PLAN



CLUBHOUSE LOCAL - CATEGORY B - KITCHEN / KIOSK PLAN

### REV DESCRIPTION DATE **CLIENT REVIEW** 01.11.18 **CLIENT REVIEW** 06.12.18

THIS DRAWING IS TO BE READ IN CONJUNCTION WITH DETAILS AND SPECIFICATIONS PREPARED BY LAT27 PTY LTD. PRIOR TO UNDERTAKING ANY CONSTRUCTION, ANY CONFLICTS THAT EXIST ON THIS DRAWING, OR ADVICE AND DIRECTION REQUIRED SHOULD BE SOUGHT FROM LAT27 PTY LTD.

1. ALL STRUCTURAL, CIVIL, HYDRAULIC AND ELECTRICAL INFORMATION INDICATED ON THIS DRAWING IS OUTSIDE THE DEFINED SCOPE OF LAT27. ALL CONSULTANT INFORMATION SHOWN IS FOR COORDINATION PURPOSES ONLY AND REFERENCE IS TO BE MADE TO THE RELEVANT CONSULTANTS DRAWINGS AND SPECIFICATIONS ACCORDINGLY FOR CONSTRUCTION.

2. FIGURED DIMENSIONS TAKE PRECEDENCE OVER SCALED.

4. ALL NECESSARY CARE IS TO BE TAKEN BY THE CONTRACTOR TO ENSURE FIRE ANTS DO NOT ENTER THE SITE VIA EQUIPMENT, MATERIALS AND PLANT SUPPLY. IMPLEMENTATION OF A DPI APPROVED MANAGEMENT PLAN SHOULD BE ALLOWED FOR IF

5. ALL PLANT STOCK & MULCH SUPPLIED TO SITE SHOULD BE FREE FROM MYRTLE RUST AS PER QLD LEGISLATION. IF INFECTION IS SUSPECTED CONTACT BIOSECURITY QUEENSLAND ON 13 25 23 OR ONLINE AT HTTP://WWW.DAFF.QLD.GOV.AU/4790\_20842.HTM AND FOLLOW ALL DIRECTIONS AS REQUIRED.

© COPYRIGHT LAT27 PTY LTD ALL RIGHTS RESERVED. THIS DRAWING MAY NOT BE PRODUCED OR TRANSMITTED IN ANY FORM OR BY ANY MEANS IN PART OR IN WHOLE WITHOUT THE WRITTEN PERMISSION OF LAT27 PTY LTD

## NOT FOR CONSTRUCTION



LOGAN CITY COUNCIL

SPORTING FACILITIES DEVELOPMENT PLAN

DRAWING TITLE

**CLUBHOUSE - COMPONENT** KITCHEN/KIOSK - SHEET 1

PROJECT No. 18041.01 DRAWN BY 1 SCALE

SCALE BAR 

CLUBHOUSE Local - Category A & Regional / Local - Category B

Kitchen / Kiosk Finishes, Fixtures & Furniture

Food Premises Act.

Food Premises Act.

Premises Act.

servery counters.

- Kitchen extraction.

-Provision for grease trap.

- Suspended (proprietary system) painted cfc

- Proprietary polycarbonate roof lights (RF) where required.

Elements

Ceiling

Floor

Walls

Skirting

Fixtures & Furniture

Note: Larger kitchen areas will

have increased number of

appliances and dry store. Final

layouts and equipment to be

determined by specific club

requirements.

Doors

Lighting Fixtures

Ventilation

- Area shown is the minimum area required.

- Kitchen appliances installed to meet specific club requirements.

Food Premises Act and comply with all relevant food licensing regulations.

Details

- Commercial grade anti slip ceramic tile or vinyl sheet to comply with the

- Commercial grade ceramic tile, vinyl or steel sheet to comply with the

- Commercial grade ceramic tile or vinyl sheet to comply with the Food

- Aluminium slatted drop down security roller shutters, frames and divider

- Built-in high-pressure laminate kitchen cupboards and stainless steel

- Kiosk to have bench space with cupboards, double door fridge, pie

-Kitchen to have prep bench, inset stainless steel double sink, freezer,

- Exterior quality hardwood, solid core doors (painted) with commercial

- Recessed, LED downlights suitable for a commercial kitchen application.

- Mechanical ventilation required in addition to naturally vented openings.

double door fridge, pantry (dry store), hand basin, chip fryer and

warmer, display stands, coffee machine and bain-marie.

grade stainless steel hardware and kickplates.

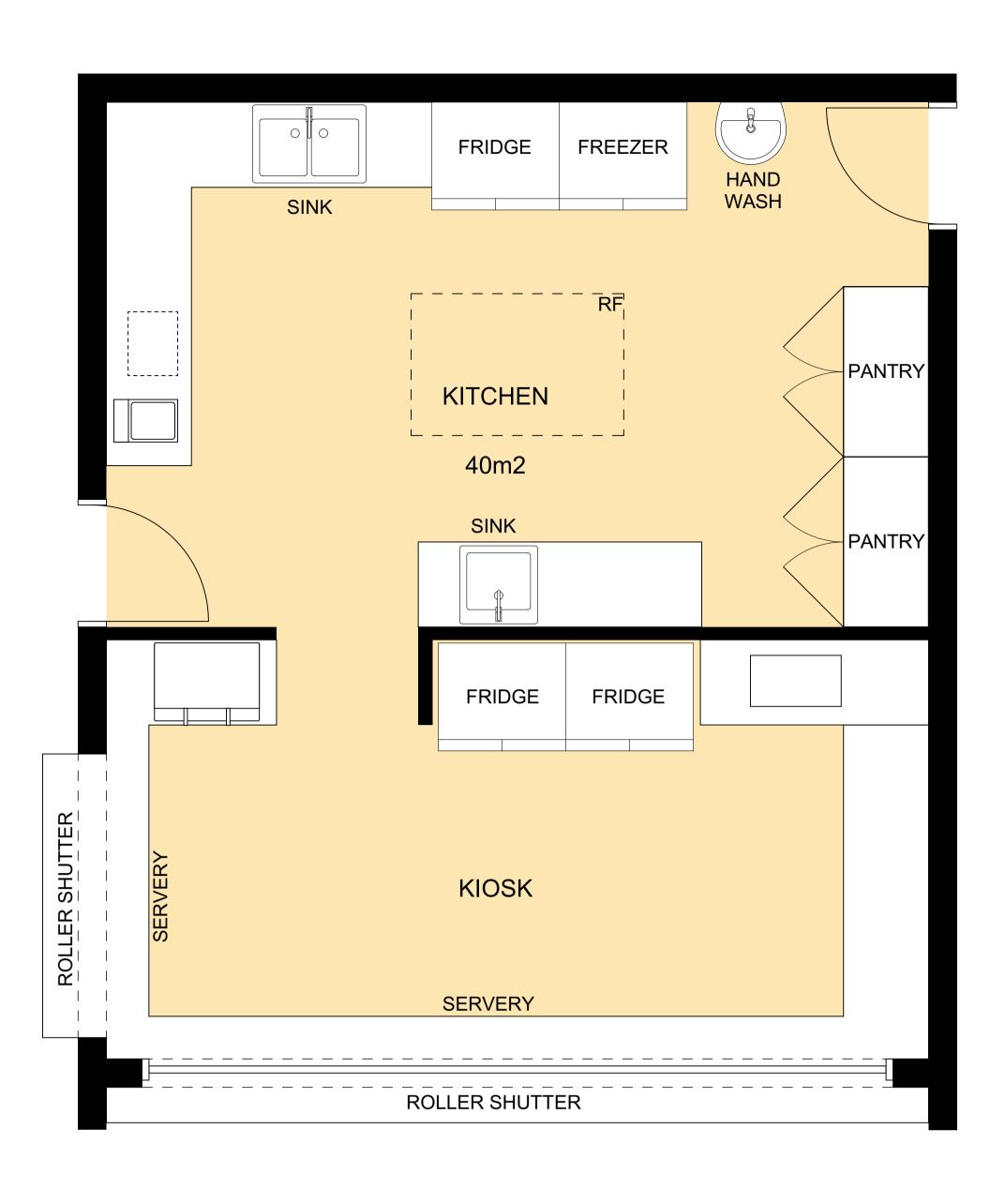
- Kitchen extraction system to be incorporated.

Notes:

- Layout of Kitchen/Kiosk areas is indicative only. Final design and fit-out of areas to be in accordance with the

SCALE 1:50 @ A3

DRAWING No. REVISION 18041-A-CX207



CLUBHOUSE STATE LEVEL - KITCHEN / KIOSK PLAN

REV	DESCRIPTION	DATE
Α	CLIENT REVIEW	01.11.18
В	CLIENT REVIEW	06.12.18

THIS DRAWING IS TO BE READ IN CONJUNCTION WITH DETAILS AND SPECIFICATIONS PREPARED BY LAT27 PTY LTD. PRIOR TO UNDERTAKING ANY CONSTRUCTION, ANY CONFLICTS THAT EXIST ON THIS DRAWING, OR ADVICE AND DIRECTION REQUIRED SHOULD BE SOUGHT FROM LAT27 PTY LTD.

1. ALL STRUCTURAL, CIVIL, HYDRAULIC AND ELECTRICAL INFORMATION INDICATED ON THIS DRAWING IS OUTSIDE THE DEFINED SCOPE OF LAT27, ALL CONSULTANT INFORMATION SHOWN IS FOR COORDINATION PURPOSES ONLY AND REFERENCE IS TO BE MADE TO THE RELEVANT CONSULTANTS DRAWINGS AND SPECIFICATIONS ACCORDINGLY FOR CONSTRUCTION.

2. FIGURED DIMENSIONS TAKE PRECEDENCE OVER SCALED.

3. CHECK ALL DIMENSIONS ON SITE PRIOR TO COMMENCEMENT OF

4. ALL NECESSARY CARE IS TO BE TAKEN BY THE CONTRACTOR TO ENSURE FIRE ANTS DO NOT ENTER THE SITE VIA EQUIPMENT, MATERIALS AND PLANT SUPPLY. IMPLEMENTATION OF A DPI APPROVED MANAGEMENT PLAN SHOULD BE ALLOWED FOR IF REQUIRED.

5. ALL PLANT STOCK & MULCH SUPPLIED TO SITE SHOULD BE FREE FROM MYRTLE RUST AS PER QLD LEGISLATION. IF INFECTION IS SUSPECTED CONTACT BIOSECURITY QUEENSLAND ON 13 25 23 OR ONLINE AT HTTP://WWW.DAFF.QLD.GOV.AU/4790\_20842.HTM AND FOLLOW ALL DIRECTIONS AS REQUIRED.

© COPYRIGHT LAT27 PTY LTD ALL RIGHTS RESERVED. THIS DRAWING MAY NOT BE PRODUCED OR TRANSMITTED IN ANY FORM OR BY ANY MEANS IN PART OR IN WHOLE WITHOUT THE WRITTEN PERMISSION OF LAT27 PTY LTD

# NOT FOR CONSTRUCTION



LOGAN CITY COUNCIL

SPORTING FACILITIES **DEVELOPMENT PLAN** 

**DRAWING TITLE** 

PROJECT TITLE

**CLUBHOUSE - COMPONENT** KITCHEN/KIOSK - SHEET 2

PROJECT No.	18041.01	DRAWN BY	LJ
SCALE	1:25	VERIFIER	JI
SCALE BAR			

REVISION

DRAWING No. 18041-A-CX208

SCALE 1:25 @ A1 0m 0.5 1.0 1.5 2.0 2.5 SCALE 1:50 @ A3

**CLUBHOUSE** State Level

Kitchen / Kiosk Finishes, Fixtures & Furniture

Food Premises Act.

Food Premises Act.

Premises Act.

posts, lockable.

servery counters.

microwave.

- Kitchen extraction.

-Provision for grease trap.

- Suspended (proprietary system) painted cfc

- Proprietary polycarbonate roof lights (RF) where required.

Elements

Ceiling

Floor

Walls

Skirting

Fixtures & Furniture

Note: Larger kitchen areas will

have increased number of

appliances and dry store. Final

layouts and equipment to be

determined by specific club

requirements.

Doors

Lighting Fixtures

Ventilation

- Area shown is the minimum area required.

- Kitchen appliances installed to meet specific club requirements.

Food Premises Act and comply with all relevant food licensing regulations.

Details

- Commercial grade anti slip ceramic tile or vinyl sheet to comply with the

- Commercial grade ceramic tile, vinyl or steel sheet to comply with the

- Commercial grade ceramic tile or vinyl sheet to comply with the Food

- Aluminium slatted drop down security roller shutters, frames and divider

- Built-in high-pressure laminate kitchen cupboards and stainless steel

- Kiosk to have bench space with cupboards, double door fridge, pie

-Kitchen to have prep bench, inset stainless steel double sink, freezer,

- Exterior quality hardwood, solid core doors (painted) with commercial

- Recessed, LED downlights suitable for a commercial kitchen application.

- Mechanical ventilation required in addition to naturally vented openings.

double door fridge, pantry (dry store), hand basin, chip fryer and

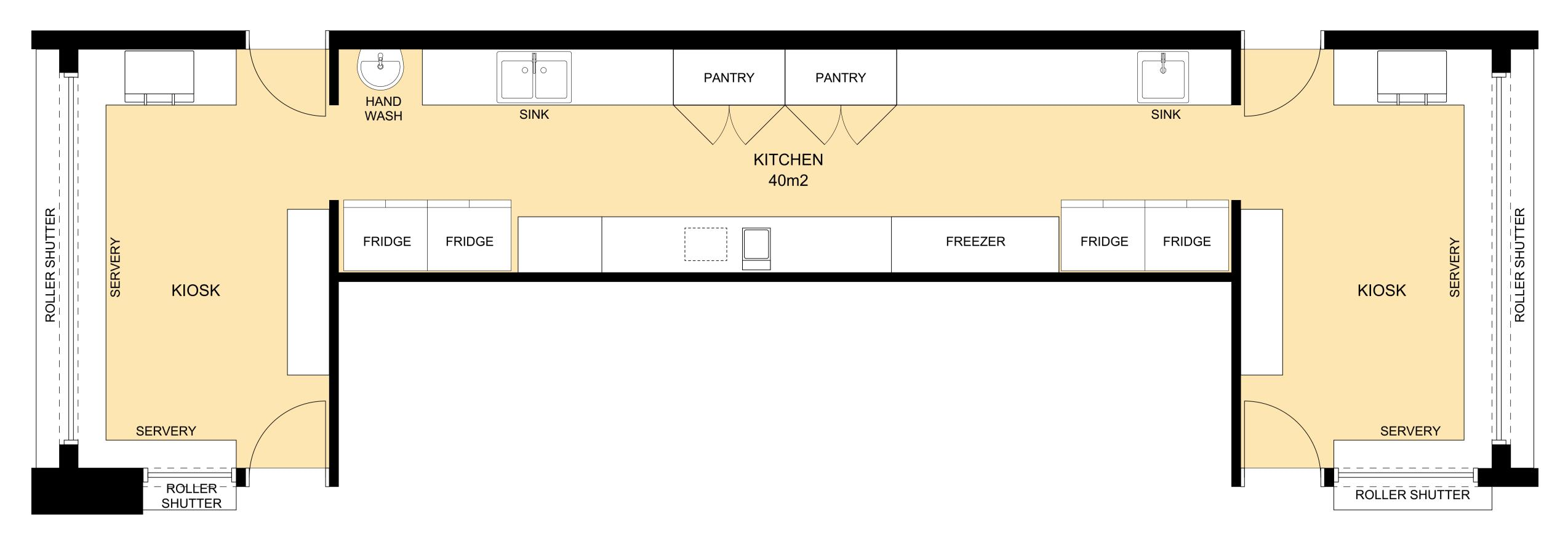
warmer, display stands, coffee machine and bain-marie.

grade stainless steel hardware and kickplates.

- Kitchen extraction system to be incorporated.

Notes:

- Layout of Kitchen/Kiosk areas is indicative only. Final design and fit-out of areas to be in accordance with the



CLUBHOUSE MULTI-USE - KITCHEN / KIOSK PLAN

	CLUBHOUSE Multi-Use			
Kitchen	n / Kiosk Finishes, Fixtures & Furniture			
Elements	Details			
Ceiling	- Suspended (proprietary system) painted cfc - Proprietary polycarbonate roof lights (RF) where required.			
Floor	- Commercial grade anti slip ceramic tile or vinyl sheet to comply with the Food Premises Act.			
Walls	- Commercial grade ceramic tile, vinyl or steel sheet to comply with the Food Premises Act.			
Skirting	- Commercial grade ceramic tile or vinyl sheet to comply with the Food Premises Act.			
Fixtures & Furniture  Note: Larger kitchen areas will have increased number of appliances and dry store. Final layouts and equipment to be determined by specific club requirements.	<ul> <li>Aluminium slatted drop down security roller shutters, frames and divided posts, lockable.</li> <li>Built-in high-pressure laminate kitchen cupboards and stainless steel servery counters.</li> <li>Kitchen extraction.</li> <li>Kiosk to have bench space with cupboards, double door fridge, pie warmer, display stands, coffee machine and bain-marie.</li> <li>Kitchen to have prep bench, inset stainless steel double sink, freezer, double door fridge, pantry (dry store), hand basin, chip fryer and microwave.</li> <li>Provision for grease trap.</li> </ul>			
Doors	- Exterior quality hardwood, solid core doors (painted) with commercial grade stainless steel hardware and kickplates.			
Lighting Fixtures	- Recessed, LED downlights suitable for a commercial kitchen application			
Ventilation	Mechanical ventilation required in addition to naturally vented openings     Kitchen extraction system to be incorporated.			
	Notes:			

- Layout of Kitchen/Kiosk areas is indicative only. Final design and fit-out of areas to be in accordance with the

REV	DESCRIPTION	DATE
Α	CLIENT REVIEW	01.11.18
В	CLIENT REVIEW	06.12.18

THIS DRAWING IS TO BE READ IN CONJUNCTION WITH DETAILS AND SPECIFICATIONS PREPARED BY LAT27 PTY LTD. PRIOR TO UNDERTAKING ANY CONSTRUCTION, ANY CONFLICTS THAT EXIST ON THIS DRAWING, OR ADVICE AND DIRECTION REQUIRED SHOULD BE

SOUGHT FROM LAT27 PTY LTD. 1. ALL STRUCTURAL, CIVIL, HYDRAULIC AND ELECTRICAL INFORMATION INDICATED ON THIS DRAWING IS OUTSIDE THE DEFINED SCOPE OF LAT27. ALL CONSULTANT INFORMATION SHOWN IS FOR COORDINATION PURPOSES ONLY AND REFERENCE IS TO BE MADE TO THE RELEVANT CONSULTANTS DRAWINGS AND

SPECIFICATIONS ACCORDINGLY FOR CONSTRUCTION. 2. FIGURED DIMENSIONS TAKE PRECEDENCE OVER SCALED. 4. ALL NECESSARY CARE IS TO BE TAKEN BY THE CONTRACTOR TO ENSURE FIRE ANTS DO NOT ENTER THE SITE VIA EQUIPMENT, MATERIALS AND PLANT SUPPLY. IMPLEMENTATION OF A DPI APPROVED MANAGEMENT PLAN SHOULD BE ALLOWED FOR IF REQUIRED.

5. ALL PLANT STOCK & MULCH SUPPLIED TO SITE SHOULD BE FREE FROM MYRTLE RUST AS PER QLD LEGISLATION. IF INFECTION IS SUSPECTED CONTACT BIOSECURITY QUEENSLAND ON 13 25 23 OR ONLINE AT HTTP://WWW.DAFF.QLD.GOV.AU/4790\_20842.HTM AND

NOT FOR CONSTRUCTION



LOGAN CITY COUNCIL

SPORTING FACILITIES DEVELOPMENT PLAN

DRAWING TITLE

- Area shown is the minimum area required.

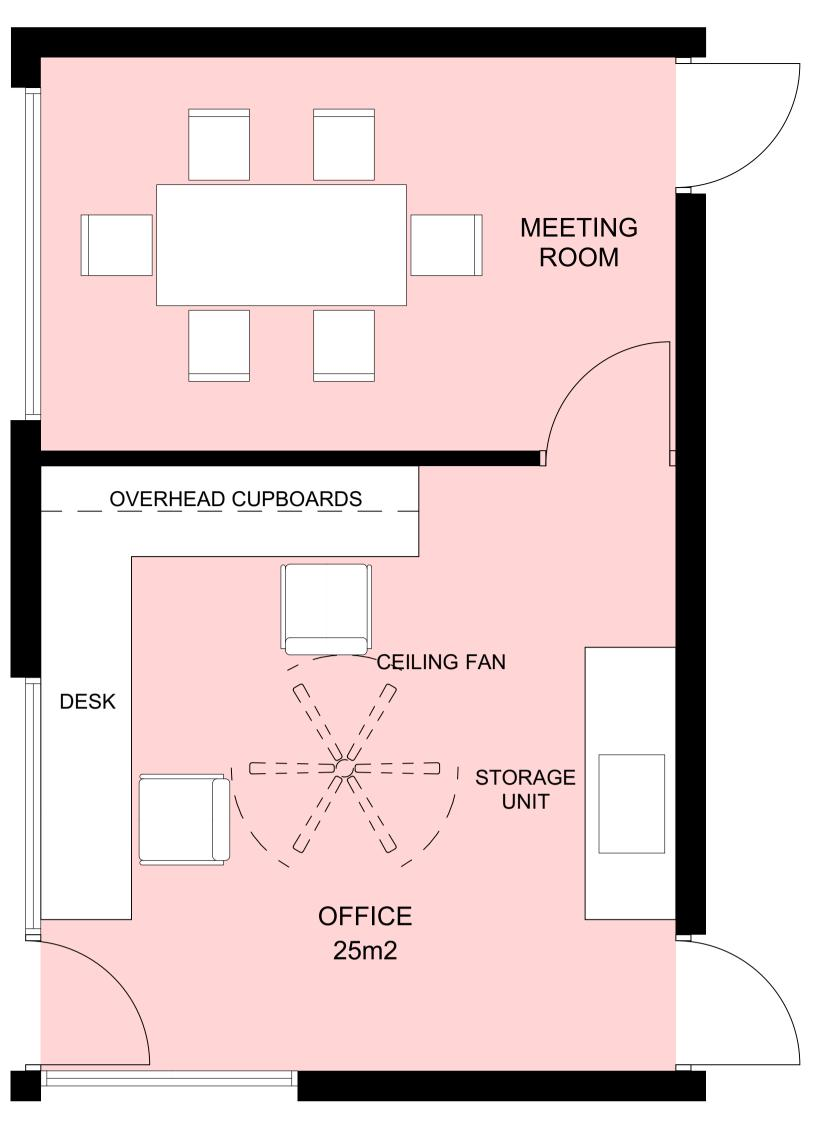
Food Premises Act and comply with all relevant food licensing regulations.

PROJECT No. 18041.01 DRAWN BY L SCALE VERIFIER

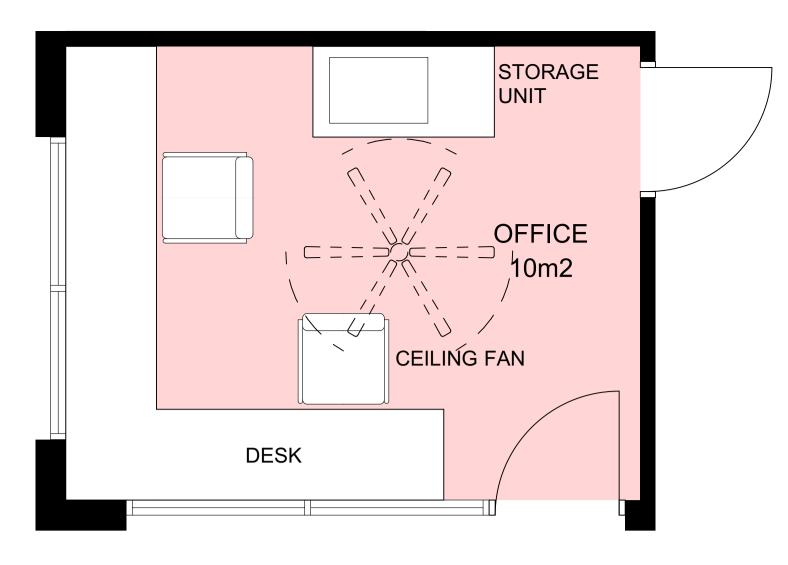
SCALE BAR 

SCALE 1:50 @ A3 REVISION

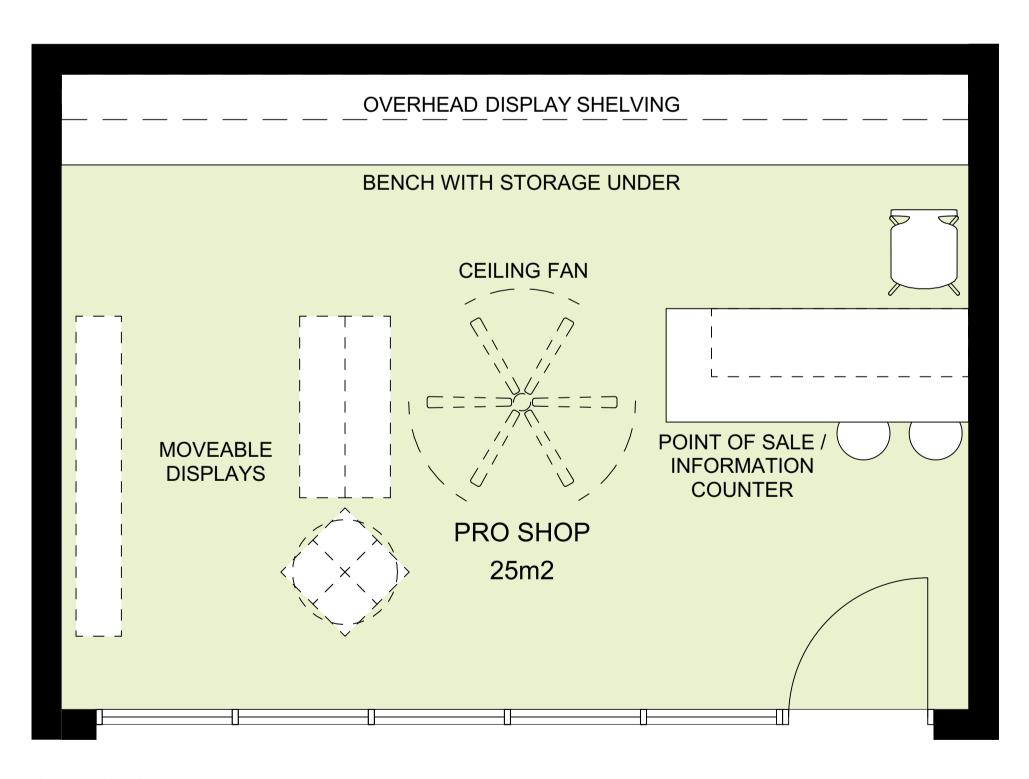
FOLLOW ALL DIRECTIONS AS REQUIRED. © COPYRIGHT LAT27 PTY LTD ALL RIGHTS RESERVED. THIS DRAWING MAY NOT BE PRODUCED OR TRANSMITTED IN ANY FORM OR BY ANY MEANS IN 3. CHECK ALL DIMENSIONS ON SITE PRIOR TO COMMENCEMENT OF PART OR IN WHOLE WITHOUT THE WRITTEN PERMISSION OF LAT27 PTY LTD **CLUBHOUSE - COMPONENT** KITCHEN/KIOSK - SHEET 3 DRAWING No. 18041-A-CX209



CLUBHOUSE STATE LEVEL - OFFICE PLAN



CLUBHOUSE CATEGORY A & REGIONAL / MULTI-USE - OFFICE PLAN



CLUBHOUSE PRO SHOP PLAN

### State Level / Multi-use Office Finishes, Fixtures & Furniture Details Elements Ceiling - Suspended (proprietary system) painted plasterboard. Floor - Commercial grade carpet tiles or vinyl sheet. Walls - Painted plasterboard on metal studs/channels. Skirting - Painted hardwood or commercial grade coved vinyl skirtings. Fixtures & Furniture - Built-in high-pressure laminate desks and overhead shelving where - High-pressure laminate storage unit for office equipment. - 2 x ergonomic office chairs. - Commercial quality, meeting room table and chairs. (State Level only) Doors - Lockable, exterior quality hardwood, solid core doors (painted) with commercial grade stainless steel hardware and kickplates. - Commercial grade powder-coated aluminium windows (lockable) with Windows toughened safety glass (energy efficient) Lighting Fixtures - Recessed, circular LED downlights. Ventilation - Openable windows Ceiling fanMechanical ventilation if required. Notes:

**CLUBHOUSE** 

- Indicative layout shown. Fixtures & Furniture requirements relating to office equipment and storage, will vary depending on specific club requirements. - Area shown is the minimum area required.

CLUBHOUSE Tennis Only				
Office Finishes, Fixtures & Furniture				
Elements	Details			
Ceiling	- Suspended (proprietary system) painted plasterboard.			
Floor	- Commercial grade carpet tiles or vinyl sheet.			
Walls	- Painted plasterboard on metal studs/channels.			
Skirting	- Painted hardwood or commercial grade coved vinyl skirtings.			
Fixtures & Furniture	<ul> <li>Built-in high-pressure laminate display cabinetry and shelving.</li> <li>High-pressure laminate service counter.</li> <li>High quality service counter chair and customer seating.</li> <li>Proprietary, moveable display stands for equipment etc.</li> </ul>			
Doors & Glazing	- Commercial grade powder-coated aluminium glazing with single swing lockable door. Toughened & laminated safety glass (energy efficient).			
Lighting Fixtures / Electrical - Recessed, circular LED downlights Data point				
Ventilation	- Openable windows - Ceiling fan - Mechanical ventilation if required			
Notes:				
<ul> <li>Indicative layout shown. Fixtures &amp; Furniture requirements relating to displays, equipment and storage, will vary depending on specific club requirements.</li> <li>Area shown is the minimum area required.</li> </ul>				

REV	DESCRIPTION	DATE
Α	CLIENT REVIEW	01.11.18
В	CLIENT REVIEW	06.12.18

THIS DRAWING IS TO BE READ IN CONJUNCTION WITH DETAILS AND SPECIFICATIONS PREPARED BY LAT27 PTY LTD. PRIOR TO UNDERTAKING ANY CONSTRUCTION, ANY CONFLICTS THAT EXIST ON THIS DRAWING, OR ADVICE AND DIRECTION REQUIRED SHOULD BE

SOUGHT FROM LAT27 PTY LTD. 1. ALL STRUCTURAL, CIVIL, HYDRAULIC AND ELECTRICAL INFORMATION INDICATED ON THIS DRAWING IS OUTSIDE THE DEFINED SCOPE OF LAT27. ALL CONSULTANT INFORMATION SHOWN IS FOR COORDINATION PURPOSES ONLY AND REFERENCE IS TO BE MADE TO THE RELEVANT CONSULTANTS DRAWINGS AND

SPECIFICATIONS ACCORDINGLY FOR CONSTRUCTION. 2. FIGURED DIMENSIONS TAKE PRECEDENCE OVER SCALED.

3. CHECK ALL DIMENSIONS ON SITE PRIOR TO COMMENCEMENT OF

4. ALL NECESSARY CARE IS TO BE TAKEN BY THE CONTRACTOR TO ENSURE FIRE ANTS DO NOT ENTER THE SITE VIA EQUIPMENT, MATERIALS AND PLANT SUPPLY. IMPLEMENTATION OF A DPI APPROVED MANAGEMENT PLAN SHOULD BE ALLOWED FOR IF

5. ALL PLANT STOCK & MULCH SUPPLIED TO SITE SHOULD BE FREE FROM MYRTLE RUST AS PER QLD LEGISLATION. IF INFECTION IS SUSPECTED CONTACT BIOSECURITY QUEENSLAND ON 13 25 23 OR ONLINE AT HTTP://WWW.DAFF.QLD.GOV.AU/4790\_20842.HTM AND FOLLOW ALL DIRECTIONS AS REQUIRED.

07 3236 1086 Level 5, 300 Ann Street © COPYRIGHT LAT27 PTY LTD ALL RIGHTS RESERVED. THIS DRAWING MAY NOT BE PRODUCED OR TRANSMITTED IN ANY FORM OR BY ANY MEANS IN PART OR IN WHOLE WITHOUT THE WRITTEN PERMISSION OF LAT27 PTY LTD

NOT FOR CONSTRUCTION

LOGAN CITY COUNCIL

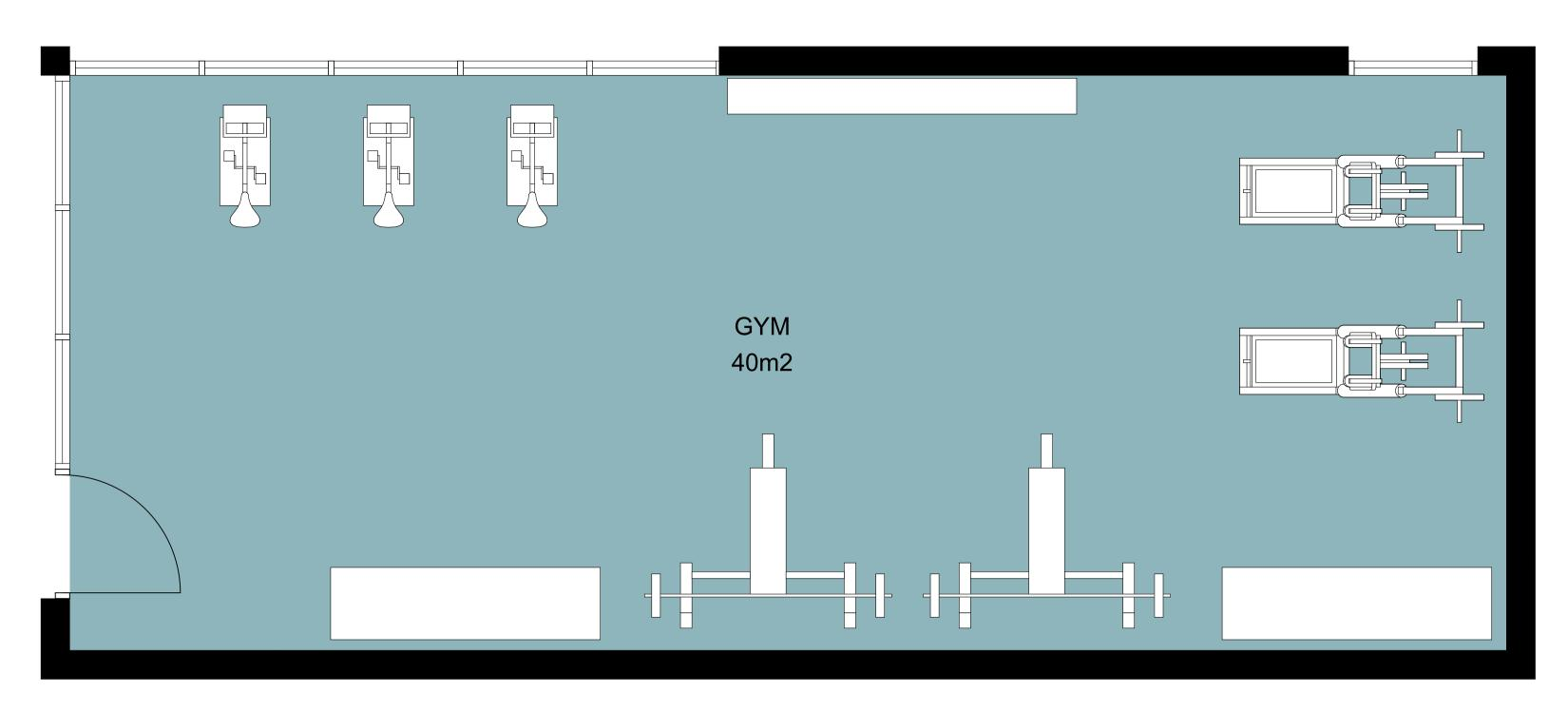
SPORTING FACILITIES **DEVELOPMENT PLAN** 

DRAWING TITLE **CLUBHOUSE - COMPONENT** OFFICE & PRO SHOP

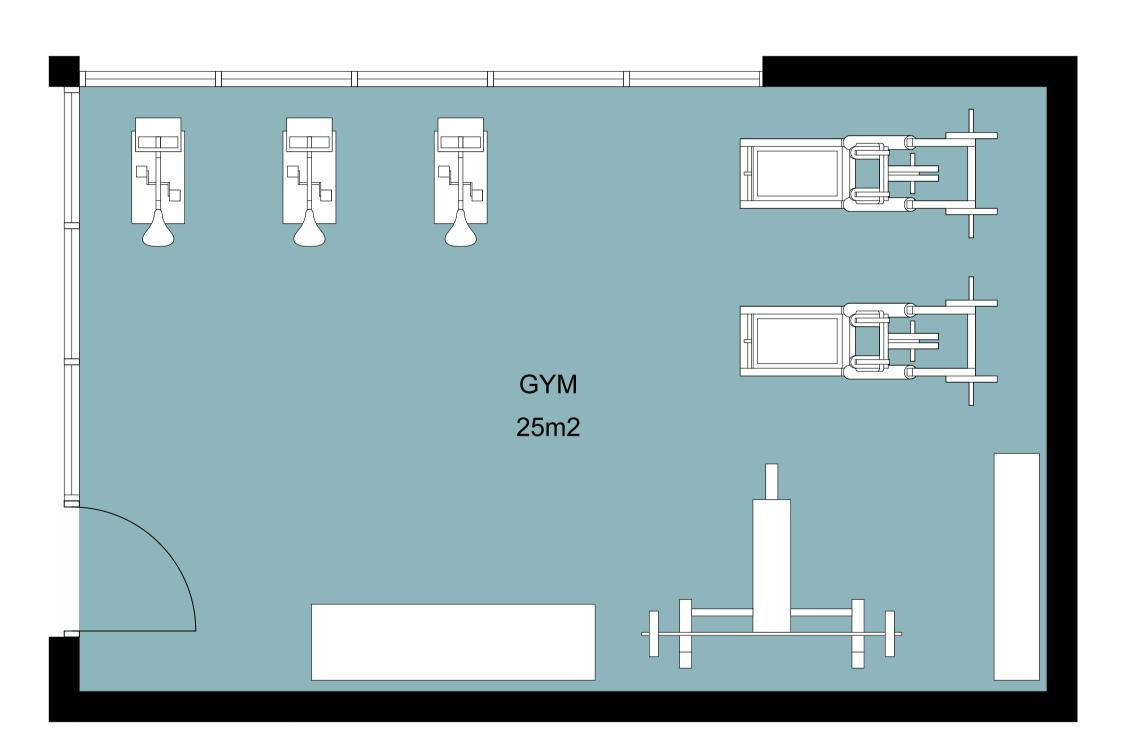
PROJECT No.	18041.01	DRAWN BY	LJ
SCALE	1:25	VERIFIER	JI
SCALE BAR			

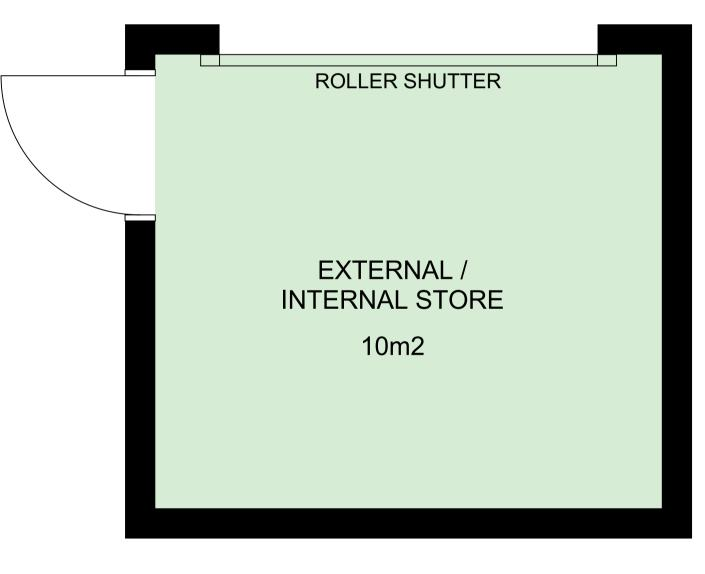
SCALE 1:50 @ A3

DRAWING No. REVISION 18041-A-CX213



CLUBHOUSE STATE LEVEL - GYM PLAN





CLUBHOUSE	
LOCAL - CATEGORY B - EXTERNAL/INTERNAL STORE PLAN	

Details  ended (proprietary system) painted plasterboard  mercial grade carpet tiles or vinyl sheet.  ded plasterboard on metal studs/channels.  ded timber or commercial grade coved vinyl skirtings.
mercial grade carpet tiles or vinyl sheet.  ded plasterboard on metal studs/channels.
mercial grade carpet tiles or vinyl sheet.  ted plasterboard on metal studs/channels.
red plasterboard on metal studs/channels.
ted timber or commercial grade coved vinyl skirtings.
supplied gym equipment.
mercial grade powder-coated aluminium glazing with single swing ockable). Toughened & laminated safety glass (energy efficient).
essed, circular LED downlights
nable windows nanical ventilation if required.
Notes:

CLUBHOUSE Local - Category B			
Internal / External Store Finishes, Fixtures & Furniture			
Elements	Details		
Ceiling	- Suspended (proprietary system) painted cfc		
Floor	- Insitu concrete, sealed.		
Walls	- Painted blockwork.		
Skirting	- None required		
Fixtures & Furniture	- Commercial grade powdercoated overhead metal roller shutter and frame, lockable		
Lighting Fixtures	- Surface mounted, vandal proof, LED batten lights with diffuser cover.		
Notes:			
- Area shown is the minimum area required.			

	REV	DESCRIPTION	DATE
•	Α	<b>CLIENT REVIEW</b>	91.11.18
Ī	В	CLIENT REVIEW	06.12.18
-			

THIS DRAWING IS TO BE READ IN CONJUNCTION WITH DETAILS AND SPECIFICATIONS PREPARED BY LAT27 PTY LTD. PRIOR TO UNDERTAKING ANY CONSTRUCTION, ANY CONFLICTS THAT EXIST ON THIS DRAWING, OR ADVICE AND DIRECTION REQUIRED SHOULD BE

SOUGHT FROM LAT27 PTY LTD.

1. ALL STRUCTURAL, CIVIL, HYDRAULIC AND ELECTRICAL INFORMATION INDICATED ON THIS DRAWING IS OUTSIDE THE DEFINED SCOPE OF LAT27. ALL CONSULTANT INFORMATION SHOWN IS FOR COORDINATION PURPOSES ONLY AND REFERENCE IS TO BE MADE TO THE RELEVANT CONSULTANTS DRAWINGS AND SPECIFICATIONS ACCORDINGLY FOR CONSTRUCTION.

2. FIGURED DIMENSIONS TAKE PRECEDENCE OVER SCALED.

3. CHECK ALL DIMENSIONS ON SITE PRIOR TO COMMENCEMENT OF

4. ALL NECESSARY CARE IS TO BE TAKEN BY THE CONTRACTOR TO ENSURE FIRE ANTS DO NOT ENTER THE SITE VIA EQUIPMENT, MATERIALS AND PLANT SUPPLY. IMPLEMENTATION OF A DPI APPROVED MANAGEMENT PLAN SHOULD BE ALLOWED FOR IF REQUIRED.

5. ALL PLANT STOCK & MULCH SUPPLIED TO SITE SHOULD BE FREE FROM MYRTLE RUST AS PER QLD LEGISLATION. IF INFECTION IS SUSPECTED CONTACT BIOSECURITY QUEENSLAND ON 13 25 23 OR ONLINE AT HTTP://WWW.DAFF.QLD.GOV.AU/4790\_20842.HTM AND FOLLOW ALL DIRECTIONS AS REQUIRED.

© COPYRIGHT LAT27 PTY LTD ALL RIGHTS RESERVED. THIS DRAWING MAY NOT BE PRODUCED OR TRANSMITTED IN ANY FORM OR BY ANY MEANS IN PART OR IN WHOLE WITHOUT THE WRITTEN PERMISSION OF LAT27 PTY LTD

NOT FOR CONSTRUCTION
----------------------



LOGAN CITY COUNCIL

SPORTING FACILITIES
DEVELOPMENT PLAN

STORE

DRAWING TITLE

CLUBHOUSE - COMPONENT

GYM & EXTERNAL/INTERNAL

PROJECT No.	18041.01	DRAWN BY LJ
SCALE	1:25	VERIFIER JI
SCALEBAD		

SCALE BAR

SCALE 1:25 @ A1

0m 0.5 1.0 1.5 2.0 2.5

SCALE 1:50 @ A3

0m 0.5 1.0 1.5 2.0 2.5

SCALE 1:50 @ A3

DRAWING No.

18041-A-CX214

B



CLUBHOUSE MULTI-USE - INTERNAL STORE PLAN



CLUBHOUSE STATE LEVEL - EXTERNAL STORE PLAN



CLUBHOUSE Local - Category A & Regional, State Level & Multi-Use		
External Store Finishes, Fixtures & Furniture		
Elements	Details	
Ceiling	- Suspended (proprietary system) painted cfc	
Floor	- Broomed concrete finish, sealed.	
Walls	- No finish, exposed blockwork.	
Skirting	- None required.	
Fixtures & Furniture	- Commercial grade, powder coated overhead metal roller shutter and frame, lockable.	
Lighting Fixtures	- Surface mounted, vandal proof, LED batten lights with diffuser cover.	
Notes:		
- Area shown is the minimum area required.		



CLUBHOUSE MULTI-USE - EXTERNAL STORE PLAN

REV DESCRIPTION

/	DESCRIPTION	DATE	THIS DRAWING IS TO BE READ IN CONJUNCTION WITH DETAILS AND
	CLIENT REVIEW	01.11.18	SPECIFICATIONS PREPARED BY LAT27 PTY LTD. PRIOR TO UNDERTAKING ANY CONSTRUCTION, ANY CONFLICTS THAT EXIST ON
	CLIENT REVIEW	06.12.18	THIS DRAWING, OR ADVICE AND DIRECTION REQUIRED SHOULD BE SOUGHT FROM LAT27 PTY LTD.

**EXTERNAL STORE** 

15m2

1. ALL STRUCTURAL, CIVIL, HYDRAULIC AND ELECTRICAL INFORMATION INDICATED ON THIS DRAWING IS OUTSIDE THE DEFINED SCOPE OF LAT27. ALL CONSULTANT INFORMATION

ROLLER SHUTTER

IS TO BE MADE TO THE RELEVANT CONSULTANTS DRAWINGS AND SPECIFICATIONS ACCORDINGLY FOR CONSTRUCTION. 2. FIGURED DIMENSIONS TAKE PRECEDENCE OVER SCALED.

SHOWN IS FOR COORDINATION PURPOSES ONLY AND REFERENCE

4. ALL NECESSARY CARE IS TO BE TAKEN BY THE CONTRACTOR TO ENSURE FIRE ANTS DO NOT ENTER THE SITE VIA EQUIPMENT, MATERIALS AND PLANT SUPPLY. IMPLEMENTATION OF A DPI APPROVED MANAGEMENT PLAN SHOULD BE ALLOWED FOR IF

5. ALL PLANT STOCK & MULCH SUPPLIED TO SITE SHOULD BE FREE FROM MYRTLE RUST AS PER QLD LEGISLATION. IF INFECTION IS SUSPECTED CONTACT BIOSECURITY QUEENSLAND ON 13 25 23 OR ONLINE AT HTTP://WWW.DAFF.QLD.GOV.AU/4790\_20842.HTM AND

© COPYRIGHT LAT27 PTY LTD ALL RIGHTS RESERVED. THIS DRAWING MAY NOT BE PRODUCED OR TRANSMITTED IN ANY FORM OR BY ANY MEANS IN PART OR IN WHOLE WITHOUT THE WRITTEN PERMISSION OF LAT27 PTY LTD

NOT FOR CONSTRUCTION

Level 5, 300 Ann Street

LOGAN CITY COUNCIL

PROJECT TITLE SPORTING FACILITIES **DEVELOPMENT PLAN** DRAWING TITLE

**CLUBHOUSE - COMPONENT** INTERNAL & EXTERNAL STORE DRAWING No. 18041-A-CX215

PROJECT No.	18041.01	DRAWN BY	LJ
SCALE	1:25	VERIFIER	JI
SCALE BAR			

REVISION